March 2016



Welcome!

In the HCAHPS Training sessions, we will:

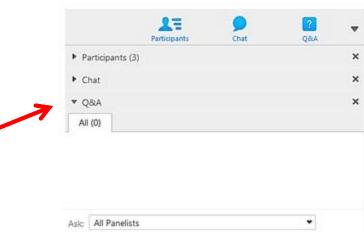
- Explain purpose and use of HCAHPS Survey
- Provide instruction on managing the Survey
- Discuss modes of survey administration
- Instruct on sampling, data preparation, data submission and public reporting
- Review oversight and quality checks activities



Online Question Submission Illustration 1

Introduction to HCAHPS Survey Training

March 2016

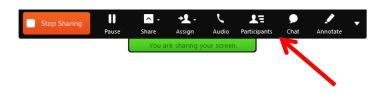






Send

Online Question Submission (cont'd) Illustration 2



Introduction to HCAHPS Survey Training

March 2016



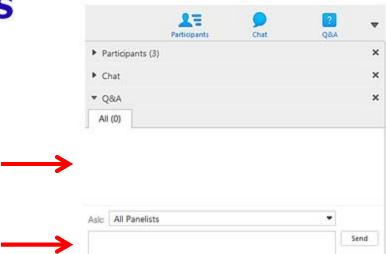


March 2016

Online Question Submission (cont'd) Illustration 3

Introduction to HCAHPS Survey Training

March 2016





Background of the HCAHPS Survey



Overview of Presentation

- Background and Development of HCAHPS
- Composition of the Survey
- Roles and Responsibilities



The Name of the Survey

- Official name:
 CAHPS[®] HOSPITAL SURVEY
- Also known as **Hospital CAHPS**[®] or

HCAHPS

⇒ Pronounced "*H-caps*"

CAHPS[®] is a registered trademark of the Agency for Healthcare Research and Quality, a U.S. Government agency.



The Method of HCAHPS

- Ask patients (survey)
- Collect in standardized, consistent manner
- Analyze and adjust data
- Publicly report hospital results
- Use to improve hospital quality of care



HCAHPS 101

Participating Hospitals:

- Short-term, acute care hospitals
 - "General Hospitals" (AHA)
 - IPPS and Critical Access Hospitals
 - IPPS hospitals penalized if don't participate
 - PPS-Exempt Cancer Hospitals can voluntarily participate
 - Excludes pediatric, psychiatric and specialty hospitals



HCAHPS 101 (cont'd)

Eligible Patients:

- Adult (18+)
- Medical, surgical or maternity care
- Overnight stay, or longer
- Alive at discharge
- Excludes hospice discharge, prisoner, foreign address, "no-publicity" patients, patients excluded due to state regulations, and patients discharged to nursing homes, SNF swing bed within hospital, and skilled nursing facilities – HCAHPS encompasses ~80-85% of inpatients



HCAHPS 101 (cont'd)

Key Features:

- Survey *after* discharge
 - 48 hours to 42 calendar days post-discharge
- Random sample
- Four modes of administration
- **Standardized** data collection, submission, analysis and reporting
 - Self-administer; use survey vendor; or administer for other hospitals



HCAHPS 101 (cont'd)

Also:

- 300+ completed surveys per 12-month reporting period
- Ongoing data collection
- Multiple attempts to contact patients
- No proxy respondents



How the Survey is Administered

Participating hospitals, second quarter 2015 (4,399):

- Mail:
- Telephone:
- Mixed mode:
- IVR:

- 2,565 hospitals; 58%
- 1,822 hospitals; 41%
 - 4 hospitals; 0.1%
 - 8 hospitals; 0.2%



Who Administers the Survey

Second quarter 2015:

- 40 Approved survey vendors
 - 99.83% of surveys

• 64 **Self-administering** hospitals

- .14% of surveys
- 1 Multi-site hospital
 - .03% of surveys



HCAHPS Never Rests

- April 2016 publicly reported scores are based on more than 3.2 million completed surveys from patients at 4,260 hospitals
- Every day more than 8,700 patients complete the HCAHPS Survey



Composition of HCAHPS Survey

HCAHPS contains **32 items**:

- Items 1-25: Core of HCAHPS (25 questions)
 - Beginning of survey; do not alter; keep together
 - *21 substantive questions*
 - 4 "screener" items
- Items 26-32: "About You" (7 questions)
 - Place later; keep together; do not alter



Example of HCAHPS Survey Items: "Your Care From Nurses"

- 1. During this hospital stay, how often did nurses treat you with courtesy and respect?
- 1 Never
- 2 Sometimes
- 3 Usually
- 4 Always
- 2. During this hospital stay, how often did nurses listen carefully to you?
- 1 Never
- 2 Sometimes
- 3 Usually
- 4 Always

3. During this hospital stay, how often did nurses explain things in a way you could understand?

- 1 Never
- 2 Sometimes
- 3 Usually
- 4 Always



Roles and Responsibilities

Hospitals

- Comply with all HCAHPS Survey protocols (whether self-administering or contracting with an approved survey vendor)
- Produce patient discharge list with complete administrative data in timely manner
 - To permit sampling and surveying within contact window
- Use survey versions in language of patients
- Review data warehouse reports
- Do not influence patients about HCAHPS Survey
 - Communication with patients
 - Concurrent surveys



Roles and Responsibilities (cont'd)

Hospitals Using a Survey Vendor

- The *Vendor's role* in data collection and submission:
 - Receive or develop sample frame of eligible discharges
 - Draw sample of discharges and administer survey
 - Submit HCAHPS data in standard format via the QualityNet Secure Portal
 - Monitor submission reports
 - Including Review and Correction Reports
 - Comply with oversight process, including site visits
 - FY 2016 IPPS Rule
 - Conduct ongoing quality assurance activities
 - Including Data Quality Checks
 - Monitor HCAHPS Web site for updates



Roles and Responsibilities (cont'd)

CMS: Support, Report & Oversight

- Provide training and technical assistance
- Accumulate, clean and adjust data
- Calculate and publicly report results, including Star Ratings
- Analyze results
- Provide scores to CMS programs, such as Hospital Value-Based Purchasing (VBP)
- Oversee all survey processes, survey vendors and selfadministering hospitals
- Issue *HCAHPS Bulletins*, as needed



Using HCAHPS Scores for Intra-Hospital Comparisons

- HCAHPS was designed and intended for *inter-hospital* (hospital-to-hospital) comparisons
 - Identified by CMS Certification Number (CCN)
- CMS does **not** review or endorse the use of HCAHPS scores for *intra-hospital* comparisons
 - Such as comparing a ward, floor or individual staff members
 - Such comparisons are unreliable unless large sample sizes are collected at the ward, floor, or individual level
 - HCAHPS questions do not specify individual doctors/nurses



Advertising Guidelines

- The *Hospital Compare* Web site is the <u>official source</u> of HCAHPS results
 - All reports provided by survey vendors to hospitals must include a statement that vendor results are unofficial
- CMS does not endorse hospitals or survey vendors
 - Or commercial Hospital VBP tools, etc.
- Hospital Compare is designed to provide objective information to help consumers make informed decisions about hospitals



Participation and Program Requirements



March 2016

Participation Overview

- HCAHPS Web site and Technical Support
- Rules of Participation
 - Step 1: Introduction to HCAHPS Survey Training
 - Step 2: Program Participation Form and Teleconference
 - Step 3: The QualityNet Secure Portal Registration
 - Step 4: Data Collection
 - Step 5: Participate in Oversight Activities
 - Step 6: Public Reporting
 - Step 7: Update Training
- Minimum Requirements



HCAHPS Web site and Technical Support

http://www.hcahpsonline.org

- Official web site for content, announcements, *HCAHPS Bulletins*, updates, reminders
- Monitor weekly for "What's New"
- Quick links to Current News, Background, Participation, etc.

	の - C 🧔 HCAHPS Hospital Survey 🗙	↑ ★
File Edit View Favorites Tools Help		
HCAHPS Hospital Consumer Assessment of Healthcare Providers and Systems	CAHPS®Hospita	Search
Welcome!		



HCAHPS Web site Home Page

	Welcome!
Home	Quick links: Current News Background About the Survey HCAHPS Publications by the HCAHPS Project Team
xecutive Insight	Participation For More Information To Provide Comments or Questions Internet Citation
What's New	Current News
Facts	The April 2016 Public Report Preview Period Begins January 12, 2016
de & Patient-Mix Adj	Patient-Mix Coefficients for April 2016 HCAHPS Results Have Been Posted
Summary Analyses	Star Ratings: April 2016 Technical Notes Have Been Posted
	URGENT: 3Q 2015 HCAHPS Data Submission Deadline Further Extended to January 12, 2016
HCAHPS Star Ratings	ALERT: HCQIS Scheduled QualityNet Maintenance
AHPS and Hospital VBP	<u>Translated HCAHPS Copyright Statements Available</u>
ception/Discrepancy	Hospital Compare Has Been Refreshed
	 HCAHPS Summary Star Ratings Distribution for the December 2015 Public Report Period Has Been Updated
pproved Vendor List	Summary Analyses Page Tables Have Been Updated
Quality Assurance	 Crosswalk of HCAHPS Service Line Categories and V.31 APR-DRG Codes
Training Materials	HCAHPS 2016 Training Sessions
Training Materials	V.33 MS-DRG Codes Effective October 1, 2015
chnical Specifications	FY 2016 IPPS Final Rule Has Been Published
Survey Instruments	(<u>return to top</u>)
Contact Us/Links	Background
Sitemap	The intent of the HCAHPS initiative is to provide a standardized survey instrument and data collection methodology for measuring patients' perspectives on hospital care. While many hospitals have collected information on patient satisfaction, prior to HCAHPS there was no national standard for collecting or publicly reporting patients' perspectives of care information that would enable valid comparisons to be made across all hospitals. In order to make "apples to apples" comparisons to support consumer choice, it was necessary to introduce a standard measurement approach: the HCAHPS survey, which is also known as the CAHPS® Hospital Survey, or Hospital

make "apples to apples" comparisons to support consumer choice, it was necessary to introduce a standard measurement approach: the HCAHPS survey, which is also known as the CAHPS® Hospital Survey, or Hospital CAHPS. HCAHPS is a core set of questions that can be combined with a broader, customized set of hospital-specific items. HCAHPS survey items complement the data hospitals currently collect to support improvements in internal customer services and quality related activities.



HCAHPS Technical Support

- Email: <u>hcahps@HCQIS.org</u>
 - Hospital 6 digit CMS Certification Number (CCN)
 - Contact information
 - Hospital name
- Telephone: 1-888-884-4007
 - Hospital 6 digit CCN
 - Contact information
 - Hospital name



Step 1: Introduction to HCAHPS Survey Training

- Who is required to attend?
 - Survey Vendors
 - Hospitals conducting HCAHPS for multiple sites
 - Hospitals self-administering HCAHPS
 - Subcontractors
 - New project managers
- Who is recommended to attend?
 - New staff assigned to work on HCAHPS administration
 - Hospitals contracting with a survey vendor or another hospital for survey administration



Step 2: Program Participation Form and Teleconference

- Available online at http://www.hcahpsonline.org
 - Participation Forms available March 3, 2016 through March 24, 2016
- Who needs to submit a Participation Form?
 - Hospitals self-administering HCAHPS
 - Hospitals conducting HCAHPS for multiple sites
 - Survey vendors (administering on behalf of hospitals)
 - Not required for hospitals contracting with survey vendor



Step 2: Program Participation Form and Teleconference (cont'd)

- Participation Form must be completed in its entirety
 - Organizations approved to administer the HCAHPS Survey must conduct all business operations within the United States, applicable to all staff and subcontractors
 - An applicant's prior CAHPS survey administration experience will be considered when reviewing Participation Forms
 - Additional explanations must be provided if applicable
 - Staff assigned as key HCAHPS project staff must be identified
 - Subcontractors must meet the minimum requirements for the roles they are performing



Step 2: Program Participation Form and Teleconference (cont'd)

- Submit Participation Form
 - Agreement to comply with all HCAHPS Protocols
- Teleconference
 - Key staff must be available to participate in a teleconference to discuss relevant survey experience, organizational survey capability and capacity, as part of the Participation Form review process



Step 3: The QualityNet Secure Portal

- Contact:
 - QualityNet Help Desk (hospitals)
 - HCAHPS Information and Technical Support (survey vendors)
- If already registered with QualityNet, register specifically for HCAHPS and obtain necessary roles
 - Contact QualityNet Help Desk for questions on how to complete the forms
 - qnetsupport@HCQIS.org



Step 4: Data Collection

- Hospitals/Survey vendors will:
 - Adhere to the HCAHPS QAG V11.0
 - Submit an Exceptions Request Form for consideration of approval for requesting variations to HCAHPS protocols
 - Review the compliance and the accuracy of their data collection processes
 - Alert HCAHPS Project Team to any discrepancies occurring during survey administration and submit a Discrepancy Report online via the HCAHPS Web site
 - Submit data by HCAHPS data submission deadline



Step 5: Participate in Oversight Activities

- Submit HCAHPS Quality Assurance Plan
- Submit additional information as requested
- Comply with on-site visit requests
- Comply with conference call requests
- Implement corrective action(s), as necessary



Step 6: Public Reporting

- HCAHPS results will be publicly reported on a quarterly basis on *Hospital Compare* Web site (<u>https://www.medicare.gov/hospitalcompare</u>)
- The appropriate pledges must be signed and on file
 - Contact the QualityNet Helpdesk for more details



Step 7: Future Update Trainings

- As scheduled by CMS
- Details to be posted on
 <u>http://www.hcahpsonline.org</u>
- Required for all approved survey vendors, hospitals conducting survey for multiple sites, selfadministering hospitals, and subcontractors
- Recommended for hospitals using a survey vendor



Minimum Requirements

- 1. Relevant survey experience (also applies to subcontractor)
 - Demonstrated recent experience in fielding patientspecific surveys as an organization using requested mode(s) of administration
 - Survey experience
 - Number of years in business
 - Number of years conducting patient-specific surveys
 - Sampling experience



Minimum Requirements (cont'd)

- 2. Organizational survey capacity
 - Capability and capacity to handle a required volume of surveys and conduct surveys in specified time frame
 - Personnel (no volunteers are permitted)
 - System resources
 - Sample frame creation
 - Survey administration
 - Data submission
 - Data security
 - Data retention and storage
 - Technical assistance/customer support
 - Organizational confidentiality requirements



Minimum Requirements (cont'd)

- The following activities must be performed by staff directly employed by the organization approved to administer the survey
 - Sampling process
 - Data submission



Minimum Requirements (cont'd)

- 3. Quality control procedures
 - Established systems for conducting and documenting quality control activities
 - In-house training for staff and subcontractors involved in survey operations
 - Quality control activities
 - Documentation and discussion
 - Data quality checks
 - Traceable data trail
 - Review of data files
 - Accuracy of data processing activities
 - QAP documentation requirements (update annually or as needed)



Steps to Join HCAHPS in 2016

- **1. Submit an HCAHPS participation** Form For self-administering hospitals, hospitals
 - For self-administering hospitals, hospitals administering survey for multiple sites, and survey vendors
 - Form available online, March 3, 2016
- *2. If approved, collect and submit HCAHPS Survey data on a continuous basis*







Sampling Protocol



Overview

- Steps of Sampling Process
- Methods of Sampling
- Quality Control for Sampling
- Sampling Facts




Steps of Sampling Process

- A. Population (All Patient Discharges)
- B. Identify *Initially* Eligible Patients
- C. Remove Exclusions
- D. Perform De-Duplication
- E. HCAHPS Sample Frame
- F. Draw Sample

See QAG V11.0, HCAHPS Sampling Protocol Illustration



Step A: Population (All Patient Discharges)





March 2016

Step B: Identify *Initially* Eligible Patients

All Initially Eligible Patients • 18 years or older at the time of admission • Admission includes at least one overnight stay in hospital • Non-psychiatric MS-DRG/principal diagnosis at discharge • Alive at the time of discharge Ineligible Patients

Record count of

ineligible patients



March 2016

Step C: Remove Exclusions

Remaining Initially Eligible Patients **Ineligible Patients**

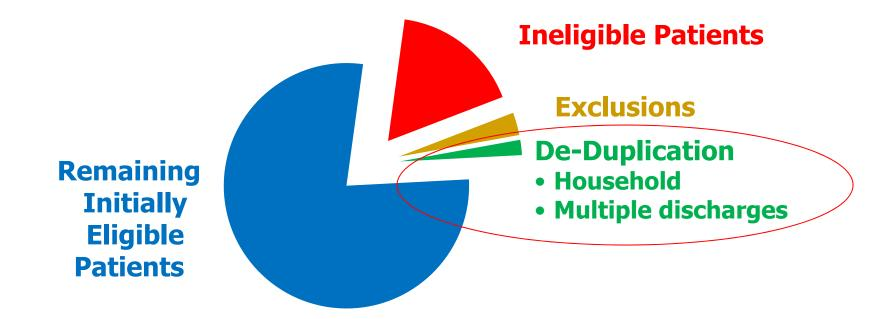
Exclusions

• "No-Publicity" patients

- Court/Law enforcement patients (i.e., prisoners)
- Patients with a foreign home address
- Patients discharged to hospice care
- Patients who are excluded because of state regulations
- Patients discharged to nursing homes and skilled nursing facilities

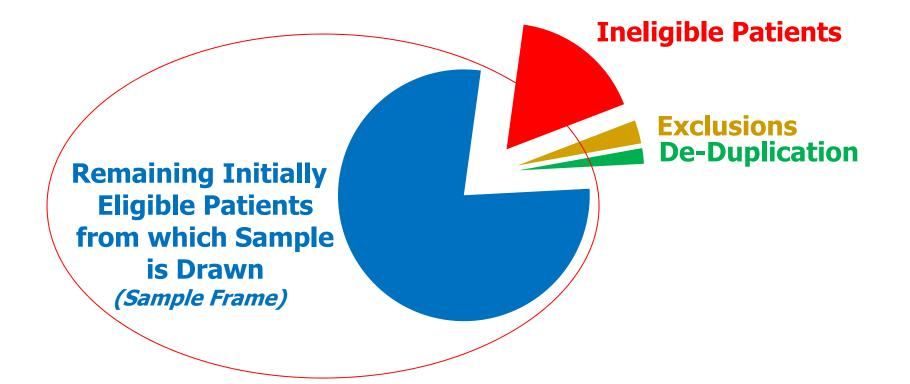


Step D: Perform De-Duplication



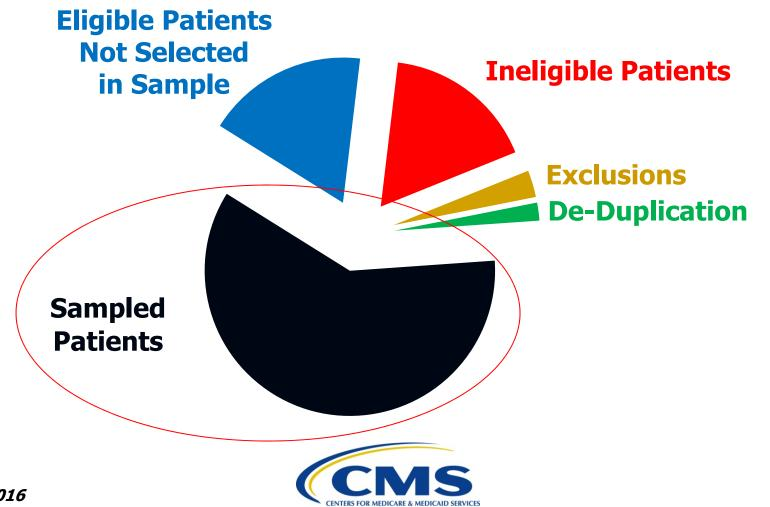


Step E: HCAHPS Sample Frame





Step F: Draw Sample



CENTER FOR MEDICARE

- Requirement: Obtain at least 300 completed HCAHPS Surveys in a rolling four-quarter period
 - Small hospitals
 - If cannot obtain 300 completed surveys, sample all eligible discharges



- Why 300?
 - For statistical precision of the ratings, which is based on a reliability criterion
 - At least 300 completes ensures that the reliability for the publicly reported measures will be 0.80 or higher
 - Calculate sample size based on target of **335** completes
 - To ensure attaining 300 completes most of the time



- Draw a random sample of eligible discharges on a monthly basis
 - Sampling may be daily, weekly, bi-weekly, or at the end of the month
 - Sample frame must include eligible discharges from the entire month
 - All eligible discharges must have a chance of being sampled



- Draw sample for each unique CCN
- Hospitals that share CCN
 - At least 300 completes for CCN
 - All hospitals sharing one CCN must participate
 - Use same survey vendor
 - Use same mode of administration
 - Use same sampling type and frequency



Sample Size Calculation

- Estimate the proportion of patients expected to complete the survey:
 - I = proportion of discharged patients who are ineligible
 - R = expected response rate among eligible patients
 - P = the proportion of discharged patients who actually respond to the survey
 - $P = (1 I) \times R$



- How many patients need to be sampled to <u>consistently</u> produce at least 300 completes?
 - C = Number of completed surveys targeted (335)
 - N_{12} = Number of discharges to be sampled over 12 month period
 - N_1 = Number of discharges sampled each month

 $N_{12} = C/P$ $N_1 = N_{12}/12$



Example: Sample Size Calculation

Assumptions:

- $\approx 17\%$ of discharged patients will be ineligible for the survey
 - Source: National Hospital Discharge Survey
- \approx 32% of eligible patients will respond to the survey
 - Source: Historical national average for HCAHPS
- Ineligible rates and response rates should be adjusted based on each hospital's experience



Step F: Draw Sample (cont'd)

Example: Sample Size Calculation

- 1. Estimate the proportion of patients expected to complete the survey:
 - $\mathbf{P} = (\mathbf{1} \mathbf{I}) \times \mathbf{R}$

$$= (1 - 0.170) \times 0.320$$

= 0.266



Step F: Draw Sample (cont'd)

Example: Sample Size Calculation

2. Determine how many discharges are needed to produce 335 completes:

Per 12-month	<u>Per month</u>
$N_{12} = C/P$	$N_1 = N_{12}/12$
= 335/.266	= 1,259/12
= 1,259	= 105



- Should estimate I and R from hospital's own data
- Should adjust the target in subsequent quarters if not regularly obtaining at least 300 completed surveys
 - Sampling rates should be consistent among the months in a given quarter



- If More than 300 Completed Surveys:
 - Do not stop surveying when a total of 300 is reached
 - Continue to survey every patient in the sample
 - Surveying must continue even if hospital's predetermined target (quota) has been met
 - Full protocol for each mode of administration must be completed
 - Submit the entire sample



- If Less Than 300 Completed Surveys:
 - Attempt to obtain as many as possible
 - Survey all eligible discharges
 - All hospital results will be publicly reported on Hospital Compare Web site
 - The lower precision of scores based on less than 100 and less than 50 completed surveys will be noted in public reporting



Methods of Sampling

• Option 1: Simple Random Sample (SRS)

- Group of patients randomly selected from a larger group
- Census sample of all eligible patients is considered a simple random sample
- All patients have equal probability of selection (equiprobable)



- SRS Example 1: Daily simple random sampling throughout the month
 - Based on randomly sorting each day's eligible discharges and sampling 40% from each day
 - <u>Day 1</u>:
 - 10 eligible discharges are randomly sorted, then numbered 1 through 10
 - 4 patients (40%) would be selected for Day 1
 - Since patients are randomly sorted, the first 4 patients are chosen

[**1**, **2**, **3**, **4**, 5, 6, 7, 8, 9, 10]

- <u>Day 2</u>:
 - 8 eligible discharges are randomly sorted, then numbered 1 through 8
 - 40% of 8 patients is 3.2, which rounds to 3 patients
 - Again, since random sorting was performed, the first 3 patients are selected

[**1, 2, 3**, 4, 5, 6, 7, 8]



• SRS Example 2: Census sampling

- Hospital chooses to sample <u>all eligible discharges</u>
 - Each patient has an equal chance (100%) of being included in the sample and the patients are not stratified in any manner
- Hospital has 80 eligible discharges for a given month
 - Each of the 80 eligible patients is included in the hospital's HCAHPS sample



- Option 2: Proportionate Stratified Random Sample (PSRS)
 - Patient discharge population divided into strata
 - Due to sampling (by day or by week)
 - Divided by hospital unit, or floor, etc.
 - Multiple hospitals share the same CCN and the random sample is drawn separately from each hospital before each hospital's data are combined
 - <u>Same sampling ratio</u> applied to each stratum
 - All eligible discharges have equal probability of selection (equiprobable)
 - Exceptions Request Form not required



• PSRS Example 1: Weeks—Strata are defined as weeks within a month

- Sample is pulled each week, creating 5 strata: Wk1, Wk2, Wk3, Wk4, Wk5
- Even though the number of eligible discharges differs across the five weeks, the same proportion (or percentage) of "sampled" discharges is used each week
- 20% of eligible discharges are randomly pulled from each stratum
- Results in different number sampled from each week, but each eligible discharge had an equal chance of being chosen

Stratum	Week	Eligible Discharges	Sampling Rate	Sampled Patients
1	1	20	0.20	20 * 0.20 = 4
2	2	25	0.20	25 * 0.20 = 5
3	3	30	0.20	30 * 0.20 = 6
4	4	15	0.20	15 * 0.20 = 3
5	5	10	0.20	10 * 0.20 = 2



Methods of Sampling (cont'd)

PSRS Example 2: Hospital Units—Strata are defined as units within a hospital

- Sample is pulled from three units, creating 3 strata: Unit 1, Unit 2, and Unit 3
- Even though the number of eligible discharges is different in each of the three units, the same sampling ratio is used for each unit
- 30% of eligible discharges are randomly pulled from each stratum
- Results in different number sampled from each unit, but each eligible discharge had an equal chance of being chosen

Stratum	Unit	Eligible Discharges	Sampling Rate	Sampled Patients
1	1	150	0.30	150 * 0.30 = 45
2	2	50	0.30	50 * 0.30 = 15
3	3	400	0.30	400 * 0.30 = 120



- Option 3: Disproportionate Stratified Random Sample (DSRS)
 - Patient discharge population divided into strata
 - Dissimilar sampling ratio applied to each stratum
 - Some patients have higher probability of selection (not equiprobable)
 - Sample a minimum of 10 eligible discharges in every stratum in every month
 - Additional information collected to weight data
 - Exceptions Request Form required



- DSRS Example 1: Hospital Units—Strata are defined as units within a hospital
 - A sample is pulled for three units in each month, creating three strata: Unit 1, Unit 2, and Unit 3
 - Even though the number of eligible discharges is different in each of the three units, the same number of eligible discharges from each unit is selected
 - Ten eligible discharges are randomly pulled from each unit
 - The number of eligible discharges selected for the sample does not result in the same proportion of discharges across the three units

Stratum	Unit	Eligible Discharges	Sampling Rate	Sampled Patients
1	1	20	0.50	20 * 0.50 = 10
2	2	40	0.25	40 * 0.25 = 10
3	3	100	0.10	100 * 0.10 = 10



Methods of Sampling (cont'd)

- DSRS Example 2: Weeks—Strata are defined as weekly time periods
 - A sample is pulled in each week of the month
 - Sampling rates used are: 10%, 50%, 50%, 10%, and 50% for Week 1, Week 2, Week 3, Week 4, and Week 5, respectively

Stratum	Week	Eligible Discharges	Sampling Rate	Sampled Patients
1	1	100	0.10	100 * 0.10 = 10
2	2	108	0.50	108 * 0.50 = 54
3	3	102	0.50	102 * 0.50 = 51
4	4	110	0.10	110 * 0.10 = 11
5	5	30	0.50	30 * 0.50 = 15

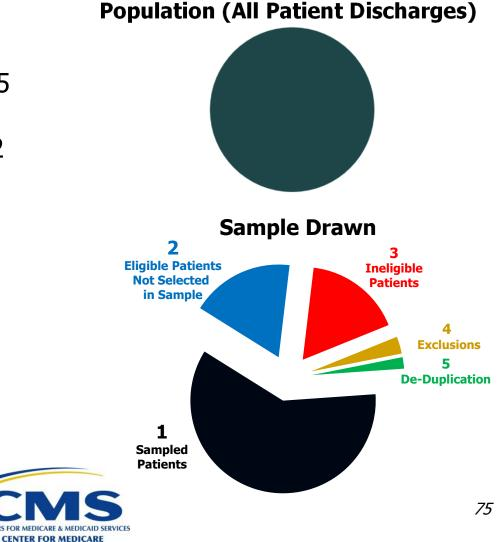


Population, Sample Frame and Sample

Hospital Population (All Patient Discharges) = 1 + 2 + 3 + 4 + 5

HCAHPS Sample Frame: = 1 + 2

Sampled Patients: = 1



Quality Control for Sampling

- Receipt of patient discharge list
 - Within 42-day initial contact period
 - Secure file transfer
- Application of eligibility and exclusion criteria
- Method used to determine HCAHPS service line
- Update patient discharge information
- All patients have opportunity to be selected



Key Sampling Facts

- Same sampling type must be maintained throughout the quarter
- Sample must include discharges from each month in the 12-month reporting period
- HCAHPS sample drawn first if multiple surveys administered
- Do not stop sampling/surveying if 300 completed surveys are attained



Survey Administration



Overview

- Survey Management
- Survey Instruments and Materials
- Supplemental Questions
- Modes of Survey Administration
 - Mail Only
 - Telephone Only
 - Mixed Mode (Mail with Telephone Follow-up)
 - Active Interactive Voice Response (IVR)



Survey Management

- Establish survey management process to administer survey (Section V QAG V11.0)
 - System resources
 - Customer support lines
 - Personnel training
 - Monitoring and quality oversight
 - Safeguarding patient confidentiality and privacy
 - Data security
 - Data retention



- System resources
 - Adequate physical plant resources available to handle survey volume
 - Survey system to track sampled patients through the data collection protocol
 - Store the sample frame
 - Track key events
 - Assign random, unique, de-identified IDs and match to outcome for each sampled patient



- Requirements for hospital/survey vendor customer support telephone lines
 - Survey vendor must maintain a toll-free customer support line
 - Telephone staffed live during business hours
 - Voice mail is acceptable "after hours," but must be regularly monitored and replied to within one business day
 - Voice mail recording must specify that the caller can leave a message about the HCAHPS Survey
 - Database or tracking log of calls maintained



- Customer support lines provided by hospitals that contract with survey vendors
 - The survey vendor is responsible for monitoring the hospital's customer support line, at a minimum on a quarterly basis
 - Blind calls are placed to each hospital client's customer support line to check the accuracy of responses to questions and to assess hospital compliance with HCAHPS customer support guidelines
 - Questions from Appendix L, Section I QAG V11.0, should be used during the quarterly monitoring/assessment activity
 - Hospitals/Survey vendors must document questions and responses



- Personnel training
 - HCAHPS project staff (no volunteers permitted)
 - Customer support
 - Mailout and data entry
 - Telephone interviewers/IVR operators
 - Programmers
 - Monitoring and quality oversight of staff
 - Ongoing monitoring of staff and subcontractors
 - System to evaluate patterns of errors
 - Detection and correction of performance problems
 - Documentation of QA activities



- Safeguarding patient data
 - Follow HIPAA guidelines
 - Restrict access to confidential data
 - Obtain confidentiality agreements from staff and subcontractors who have access to confidential information
 - Establish protocols for identifying security breaches and instituting corrective actions



- Patient confidentiality and data security
 - Establish protocols for secure patient discharge file transfer from hospitals
 - Emailing of PHI via unsecure email is prohibited
 - Recommend that hospital's HIPAA privacy officer confirm that hospital's transmission method for patient discharge files are in compliance with HIPAA regulations
 - HCAHPS Survey question responses are confidential and private, and are de-identified in submission to CMS



- Physical and electronic data security guidelines
 - Returned mail surveys and electronically scanned questionnaires are stored in secure and environmentally controlled location
 - All HCAHPS-related files, including patient discharge files, must be retained for a minimum of three years
 - Firewalls and other mechanisms are employed for preventing unauthorized system access
 - Access levels and security passwords are used to safeguard sensitive data



- Physical and electronic data security guidelines
 - Physical and electronic data files must be easily retrievable regardless of whether they have been archived
 - Backup procedures are in place to safeguard system data
 - Frequent saves are made to media to minimize data losses
 - Electronic data backup files must be tested quarterly
 - Security safeguards for physical location



Survey Instruments and Materials

- HCAHPS Survey
 - 32 question survey
 - Questions 1-25 are Core questions
 - Questions 26-32 are "About You" questions
 - Mail questionnaire, translations and materials found in QAG Appendices A through F
 - Telephone and IVR scripts and translations found in QAG Appendices G through J



Communication with Patients about the HCAHPS Survey

- Cannot show the HCAHPS Survey or cover letter to patients prior to discharge from the hospital
- Cannot mail any pre-notification letters or postcards after discharge informing patients about the HCAHPS Survey
- See Section III QAG V11.0



Program Requirements

- Guidelines for using other hospital inpatient surveys with HCAHPS
 - HCAHPS Survey given prior to any inpatient or post discharge hospital surveys
 - Questions asked in a neutral tone and not directed to a particular outcome
 - Questions must not resemble any HCAHPS questions or response categories
 - Section III QAG V11.0—examples provided of permissible and not permissible questions



Supplemental Questions

- May add a reasonable number of supplemental questions to the HCAHPS Survey
 - Questions may be added after the set of Core items or may be added before or after the set of "About You" items
- Use appropriate phrasing to transition from the HCAHPS Survey to the supplemental items
 - Examples: "The following questions focus on additional care you may have received from Hospital X." [OR]

"This next set of questions is to provide the hospital additional feedback about your hospital stay."



Supplemental Questions (cont'd)

- <u>Avoid</u> the following types of supplemental questions
 - Numerous, lengthy and complex questions
 - Questions with potential impact on responses to HCAHPS questions
 - Questions that try to influence the response to HCAHPS questions
 - Sensitive medical or personal topics which may cause a person to terminate the survey
 - Questions that may jeopardize a patient's confidentiality such as SSN
 - Questions that ask the patient to explain why he or she chose their specific response



Supplemental Questions (cont'd)

- When asking patients to provide their name, telephone number, or other contact information
 - There must be explanatory text identifying why the request to optionally provide the patient name, telephone number, or other contact information is included on the survey
 - This text must appear before the requested information and state the purpose for the patient to optionally provide the requested information. It is NOT sufficient to only state that this information is optional.
 - The following are examples of permissible explanatory text:
 - "If you wish to be contacted by the hospital, please provide your name and telephone number. This information is not required."
 - "By providing your name and telephone number you may be contacted by the hospital regarding your survey responses. This information is not required."



Modes of Administration Overview

- Data collection begins between 48 hours and 6 weeks (42 calendar days) after discharge from hospital
- No proxy respondents
- No communication to patients that is intended to influence survey results
- No incentives of any kind
- If a patient is found to be ineligible, discontinue survey administration for that patient



Modes of Administration Overview (cont'd)

- No changes are permitted to the content or order of the HCAHPS questions or answer categories for the Core or "About You" questions
- The "About You" questions must remain as one block of questions, regardless of whether they follow the Core or supplemental questions
- Final data files are submitted to CMS via the QualityNet Secure Portal by the data submission deadline



Modes of Administration Overview (cont'd)

- Copyright language must be added to the HCAHPS Survey:
 - "Questions 1-22 and 26-32 are part of the HCAHPS Survey and are works of the U.S. Government. These HCAHPS questions are in the public domain and therefore are NOT subject to U.S. copyright laws. The three Care Transitions Measure[®] questions (Questions 23-25) are copyright of Eric A. Coleman, MD, MPH, all rights reserved.



Mail Only Mode

- Protocol
 - Send first questionnaire with initial cover letter to sampled patient(s) between 48 hours and 6 weeks (42 calendar days) after discharge
 - Send second questionnaire with follow-up cover letter to non-respondent(s) approximately 21 calendar days after the first questionnaire mailing
 - Complete data collection within 42 calendar days after the first questionnaire mailing
 - Submit data to CMS via the QualityNet Secure Portal by the data submission deadline



- Cover letter specifications
 - Name and address of sampled patient included
 - "To Whom It May Concern" is not acceptable salutation
 - OMB language included
 - Letter is not attached to the survey
 - Customization is acceptable; cannot add content that would introduce bias
 - Letter printed on hospital or survey vendor letterhead
 - Signed by hospital administrator or survey vendor project director
 - Electronic signature acceptable



- Cover letter specifications (cont'd)
 - Language indicating the purpose of the unique patient identifier must be printed either on the cover letter or after the survey instructions on the questionnaire (or on both)
 - "You may notice a number on the survey. This number is used to let us know if you returned your survey so we don't have to send you reminders."
 - Hospital name and discharge date to make certain that the patient completes the survey based on the hospital stay associated with that particular discharge date
 - The term "discharged on" must be used in the cover letters



- Cover letter language requirements
 - Purpose of survey
 - "Questions 1-25 in the enclosed survey are part of a national initiative sponsored by the United States Department of Health and Human Services to measure the quality of care in hospitals."
 - Participation is voluntary
 - Hospital name and discharge date of patient
 - Patient's health benefits will not be affected by participation in the survey
 - Customer support number
 - If applicable, add language that answers will be shared with hospitals for purposes of quality improvement



- Cover letter requirements
 - OMB Paperwork Reduction Act language: "According to the Paperwork Reduction Act of 1995, no persons are required to respond to a collection of information unless it displays a valid OMB control number. The valid OMB control number for this information collection is 0938-0981. The time required to complete this information collected is estimated to average 8 minutes for questions 1-25 on the survey, including the time to review instructions, search existing data resources, gather the data needed, and complete and review the information collection. If you have any comments concerning the accuracy of the time estimate(s) or suggestions for improving this form, please write to: Centers for Medicare & Medicaid Services, 7500 Security Boulevard, C1-25-05, Baltimore, MD 21244-1850."



- Questionnaire guidelines and formatting <u>requirements</u>
 - Question and answer category wording is not changed nor is the order of Core HCAHPS questions or answer categories
 - "About You" questions follow the Core HCAHPS questions and remain as one block
 - Question and answer categories remain together in the same columns and on the same pages
 - Randomly generated unique identifiers for patient tracking purposes are placed on the first or last pages of the survey and may appear on all pages



- Questionnaire guidelines and formatting <u>requirements</u>
 - All instructions on the top of the survey are copied verbatim
 - The patient's name is not printed on the survey
 - Name and return address of hospital/survey vendor must be printed on the last page of questionnaire
 - If hospital/survey vendor name is used, must <u>not</u> use alias or tag line
 - The OMB control number (OMB #0938-0981) must appear on the front page of the survey or on the cover letter



- Questionnaire guidelines and formatting <u>requirements</u>
 - Question and response options must be listed vertically
 - Response options listed horizontally or in a combined vertical and horizontal format are not allowed
 - No matrix formats allowed for question and answer categories
 - Wording that is <u>underlined</u> or **bolded** in the HCAHPS questionnaire must be <u>underlined</u> or **bolded** in the hospital or survey vendor questionnaire
 - Arrows → that show skip patterns in the HCAHPS questions or response options must be included in hospital or survey vendor questionnaire
 - Survey materials must be in a readable font (e.g. Arial, Times New Roman) with a font size of 10-point or larger



- Mail Out—Requirements
 - Guidelines for mailings
 - Addresses acquired from hospital record
 - Addresses updated using commercial software
 - Mailings sent to patients by name
 - Mailing content
 - Survey mailings include
 - Cover letter
 - Questionnaire
 - Self-addressed, stamped business reply envelope
 - First class postage or indicia, suggested



- Patients without Mailing Addresses
 - Hospitals/Survey vendors must make every reasonable attempt to obtain a patient's address, including recontacting the hospital client to inquire about an address update for patients with no mailing address
 - Hospitals/Survey vendors have flexibility in not sending mail surveys to patients without fixed mailing addresses, such as the homeless

- Note: these patients cannot be removed from the sample

• Attempts to obtain patient's address must be documented



- Mail Receipt—Blank Questionnaire
 - If first survey mailing is returned with all missing responses (i.e., no questions are answered), send a second survey mailing to the patient, if the data collection time period has not expired
 - If second survey mailing is returned with all missing responses, then code the final Survey Status as "7—Non-response: Refusal"
 - If the second mailing is not returned then code the Final Survey Status as "8—Non-response: Non-response after maximum attempts"



- Data receipt and entry
 - Key entry or scanning allowed for data capture
 - Key-entered data is entered a second time by different staff and any discrepancies between the two entries are identified; discrepancies should be reconciled
 - Programs verify that record is unique and has not been returned already
 - Programs identify invalid or out-of-range responses



- Data receipt and entry
 - Record survey receipt in a timely manner
 - Surveys are date stamped
 - Ambiguous responses follow HCAHPS decision rules
 - Calculate lag time
 - Assign final survey status code
 - Capture mail wave attempt



- Data retention/storage guidelines
 - Paper questionnaires that are key-entered must be stored in a secure and environmentally controlled location for a minimum of three years
 - Optically scanned questionnaire images must be retained in a secure manner for a minimum of three years and are easily retrievable



- Quality control guidelines (cont'd)
 - Hospitals/Survey vendors must:
 - Update address information
 - Check quality and inclusion of all survey materials
 - Check a sample of mailings for inclusion of all sampled patients
 - Provide ongoing oversight of staff and subcontractors



- Quality control guidelines (cont'd)
 - Hospitals/Survey vendors must:
 - Conduct seeded (embedded) mailings to designated hospital or survey vendor HCAHPS project staff on a quarterly basis to check for:
 - Timeliness of delivery
 - Accuracy of address
 - Accuracy and quality of mailing contents
 - Document results of all oversight activities



Telephone Only Mode

- Protocol
 - Initiate first telephone attempt with sampled patients between 48 hours and 6 weeks (42 calendar days) after discharge
 - Complete data collection within 42 calendar days after the first telephone attempt
 - Maximum of 5 telephone attempts made at different times of day, on different days of the week in more than one week (eight days or more), between 9AM and 9PM patient time
 - Submit data to CMS via the QualityNet Secure Portal by the data submission deadline



- Telephone Script
 - Standardized HCAHPS telephone script provided in Appendices G (English) and H (Spanish) in QAG V11.0
 - Entire telephone script must be read verbatim
 - Question and answer category wording must <u>not</u> be changed nor the order of questions and answer categories
 - Core survey questions must be placed at the beginning of the survey
 - "About You" questions are placed anywhere after the Core survey questions and must remain together as one block of questions
 - Only one language (English or Spanish) may appear on the interviewing screen at a time



- Interviewing Systems
 - Electronic telephone interviewing, including CATI or other alternative systems (required of survey vendors and of hospitals conducting surveys for multiple sites)
 - Programmed with standardized HCAHPS telephone script
 - Linked electronically to survey management system
 - Manual data collection (allowed only for hospitals selfadministering surveys)
 - Follow standardized HCAHPS telephone script using paper questionnaires to record responses
 - Key entry, scanning



- Interviewing Systems (cont'd)
 - Predictive or auto dialers are permitted as long as they are compliant with FTC and FCC regulations as promulgated under the Telephone Consumer Protection Act (TCPA)
 - Cell phone numbers in the sample must be identified so that systems with auto-dialers do not call cell phone numbers
 - Survey vendors identify cell phone numbers through an external database, and/or
 - Hospitals identify cell phone numbers upon patient admission



- Interviewing Systems (cont'd)
 - Monitoring and recording of telephone calls
 - Follow state regulations
 - Caller ID
 - May be programmed to display "on behalf of [HOSPITAL NAME]" with permission and compliance of hospital's HIPAA/Privacy officer
 - Every question should have a "MISSING/DON'T KNOW" option available (interviewers do not read as a response option)
 - All <u>underlined</u> content must be emphasized
 - Skip patterns and conventions should be programmed into system



- Obtaining Telephone Numbers
 - Main source of telephone numbers is hospital discharge records
 - Attempts must be made to update missing or incorrect telephone numbers using
 - Commercial software
 - Internet directories
 - Directory assistance
 - Other tested methods



- Definition of a Telephone Attempt
 - Telephone rings six times with no answer
 - Interviewer reaches a wrong number
 - An answering machine or voice mail is reached (do not leave message)
 - Busy signal—interviewer gets a busy signal on each of three consecutive attempts (3 busy signals count as one attempt)
 - Interviewer reaches the household and is told that the patient is not available to come to the telephone or has a new number
 - Patient asks the interviewer to call back at a more convenient time
 - If possible, the call back should be scheduled at the patient's convenience



- Data Receipt and Data Entry
 - Maintain a crosswalk of interim disposition codes to HCAHPS Final Survey Status codes
 - Assign final survey status code
 - Capture the telephone attempt in which the final disposition of the survey is determined
 - Calculate lag time



- Data Retention and Storage Guidelines
 - Data collected through electronic telephone interviewing systems and optically scanned paper questionnaire images must be maintained in a secure manner for a minimum of three years
 - Paper questionnaires collected manually and then key-entered must be stored in a secure and environmentally controlled location for a minimum of three years



- Quality Control Guidelines
 - Telephone monitoring and oversight of staff and subcontractors
 - At least 10% of HCAHPS attempts and interviews must be monitored by survey vendor and its subcontractor (if applicable)
 - All interviewers conducting HCAHPS Surveys must be monitored



- Interviewer Training
 - Formal interviewer training is required to ensure standardized, non-directive interviews
 - Interviewers should be knowledgeable about the survey and prepared to answer questions
 - See HCAHPS FAQs in Appendix L
 - Survey Introduction
 - Interviewing Guidelines and Conventions
 - System Conventions
 - Avoiding Refusals
 - Probing for Complete Answers



- Survey Introduction
 - Introduction script provides survey purpose
 - Verifies eligibility of the respondent
 - Confirm hospital and discharge date
 - Informs respondent that survey will take about eight minutes or [HOSPITAL/SURVEY VENDOR SPECIFY]
 - Survey vendors that subcontract call center services must state survey vendor name in the CATI script introduction for the data collection contractor: "...calling from [DATA COLLECTION CONTRACTOR] on behalf of [HOSPITAL NAME]..."



- Interviewing Guidelines and Conventions
 - System conventions
 - Text that appears in lower case letters must be read out loud
 - Text in UPPER CASE letters must **not** be read out loud
 - Text that is <u>underlined</u> must be emphasized
 - Characters in < > must **not** be read out loud
 - [Square brackets] are used to show programming instructions that must not actually appear on the computerized interviewing screens
 - Skip patterns should be programmed into the electronic telephone interviewing system



- Interviewing Guidelines and Conventions (cont'd)
 - Asking questions and probing:
 - Questions, transitions and response choices are read *exactly* as worded on script
 - Do not provide extra information or lengthy explanations to respondent questions
 - End the survey by thanking the respondent for his or her time
 - Avoiding refusals
 - Be prepared to convert a soft refusal into a completed survey
 - Emphasize importance of participation
 - Never argue with or antagonize a patient
 - Remember! First moments of the interview are most critical for gaining participation



- Interviewing Guidelines and Conventions (cont'd)
 - Probing for complete data
 - When respondent fails to provide adequate answer
 - Never interpret answers for respondents
 - Code "MISSING/DON'T KNOW" when respondent cannot/does not provide complete answer after probing
 - Types of probes:
 - Repeat question and answer categories
 - Interviewer may state:
 - "Take a minute to think about it"
 - "So would you say..."
 - "Which would you say is closer to the answer?"



Telephone Only Mode (cont'd)

• Example of response probe: Overall Health (Question 27)

In general, how would you rate your overall health? Would you say that it is...

- <1> Excellent,
- <2> Very good,
- <3> Good,
- <4> Fair, or
- <5> Poor?
- <M> MISSING/DK



- Example of response probe: Overall Health (Question 27) (cont'd)
 - Patient 1 Answers
 - "My health is okay."
 - Probe for Patient 1
 - "We're asking you to choose one response.
 Would you say your overall health is..."
 [Repeat all answer categories]

- Patient 2 Answers

 "My health is great."
- Probe for Patient 2
 - "Would you then rate your overall health as Excellent, Very good or Good?"



Telephone Only Mode (cont'd)

• Example of response probe: Education (Question 29)

What is the highest grade or level of school that you have **<u>completed</u>**? Please listen to all six response choices before you answer. Did you...

- <1> Complete the 8th grade or less,
- <2> Complete some high school, but did not graduate,
- <3> Graduate from high school or earn a GED,
- <4> Complete some college or earn a 2-year degree,
- <5> Graduate from a 4-year college, or
- <6> Complete more than a 4-year college degree?
- <M> MISSING/DK



- Example of response probe: Education (Question 29) (cont'd)
 - Patient 1 Answers
 - "I graduated from school."
 - Probe for Patient 1
 - "We're asking you about the highest grade or level of school that you completed.
 Would you say you completed..." [Repeat all answer categories]

- Patient 2 Answers
 - "I graduated from college."
- Probe for Patient 2
 - "We're asking you about the highest grade or level of school that you completed. So would you say completed some college or earned a 2-year degree, graduated from a 4-year college, or completed more than a 4year college degree?"



Telephone Only Mode (cont'd)

Race Question (Question 31)

When I read the following, please tell me if the category describes your race. I am required to read all five categories. <u>Please answer yes or</u> <u>no to each of the</u> <u>categories</u>.

Q31A	Are you White <1> <0> <m></m>	? YES/WHITE NO/NOT WHITE MISSING/DK
Q31B	Are you Black <1> <0> <m></m>	or African- American? YES/BLACK OR AFRICAN- AMERICAN NO/NOT BLACK OR AFRICAN- AMERICAN MISSING/DK
Q31C	Are you Asian <1> <0> <m></m>	? YES/ASIAN NO/NOT ASIAN MISSING/DK
Q31D	Are you Native <1> <0> <m></m>	e Hawaiian or other Pacific Islander? YES/NATIVE HAWAIIAN OR OTHER PACIFIC ISLANDER NO/NOT NATIVE HAWAIIAN OR OTHER PACIFIC ISLANDER MISSING/DK
Q31E	Are you Amer <1> <0> <m></m>	ican Indian or Alaska Native? YES/AMERICAN INDIAN OR ALASKA NATIVE NO/NOT AMERICAN INDIAN OR ALASKA NATIVE MISSING/DK



Mixed Mode

- Protocol Mail followed by Telephone
 - Mixed mode survey administration
 - Follow guidelines for Mail Only mode
 - Use one questionnaire mailing instead of two
 - Send questionnaire with cover letter to sampled patients between
 48 hours and six weeks (42 calendar days) after discharge
 - Follow guidelines for Telephone Only mode
 - Initiate first telephone attempt for all non-respondents approximately 21 calendar days after mailing the questionnaire
 - Maximum of five telephone attempts made at different times of day, on different days of the week in more than one week (eight days or more), between 9AM and 9PM patient time
 - Complete telephone sequence within 42 calendar days of Mixed Mode initiation
 - Submit data to CMS via the QualityNet Secure Portal by the data submission deadline



Mixed Mode (cont'd)

- Hospitals/Survey vendors <u>must</u> keep track of the mode and attempt in which each survey was completed (i.e., mail or telephone):
 - For completed surveys, retain documentation in survey management system that the patient completed the survey in the <u>mail phase **or** telephone phase</u> of the Mixed mode of survey administration, then
 - Assign the appropriate "Survey Completion Mode" and the "Number of Survey Attempts – Telephone" in which the survey was completed or final survey status is determined



Active Interactive Voice Response (IVR) Mode

- Protocol
 - Initiate first IVR attempt with sampled patient(s) between 48 hours and six weeks (42 calendar days) after discharge
 - Complete data collection within 42 calendar days after the first IVR attempt
 - Maximum of five IVR attempts made at different times of day, on different days of the week in more than one week (eight days or more), between 9AM and 9PM patient time
 - Submit data to CMS via the QualityNet Secure Portal by the data submission deadline



- IVR Interviewing Systems
 - Programmed with standardized HCAHPS IVR script provided in Appendices I and J of QAG V11.0
 - Follow Telephone Only mode system conventions
 - English and Spanish
 - Capable of recording and storing patient answers
 - Capable of touch tone key pad response
 - Telephone interviewing option must be available for patients who do not want to continue with IVR



- Live Operator
 - Reads IVR introduction script
 - Transitions patient to IVR
 - Must be available to answer questions/FAQs
 - Must be available to triage patients to another electronic system (CATI) or to conduct the interview themselves for reluctant respondents



- Follow Telephone Only Mode Guidelines
 - Data collection
 - Data receipt and retention
 - Quality control guidelines
 - Staff/Subcontractor training
 - Monitoring and oversight
 - Documentation



- Hospitals/Survey vendors <u>must</u> keep track of the mode and attempt in which each survey was completed (i.e., IVR or telephone):
 - For completed surveys, retain documentation in the survey management system that the patient completed the survey in the <u>IVR mode</u> or <u>Telephone</u> <u>mode</u> of the IVR mode of survey administration, then
 - 2. Assign the appropriate "Survey Completion Mode" and "Number of Survey Attempts – Telephone" in which the survey was completed or final survey status is determined







Break



Data Coding and Preparation



Data Coding Overview

- General Data Coding
- Decision Rules for Data Capture (Mail)
- Decision Rules for Screener and Dependent Questions (All Modes)
- Final Survey Status/Disposition Codes
 - Definition of a Completed Survey



General Data Coding

- Enter survey responses as answered by the patient
- For surveys with "Final Survey Status" codes of "1 – Completed Survey" or
 - "6 Non-response: Break-off"
 - A value must be entered for all survey questions
 - Appendix N: Data File Structure Version 3.8 (effective 3Q 2016) provides valid values
- Include decision rules and coding guidelines, and quality control procedures in materials and training



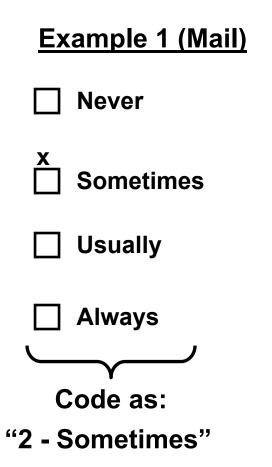
Decision Rules for Data Capture (Mail)

- Standardized rules ensure consistency across hospitals/survey vendors
- Apply decision rules to both scanned and keyentered data
- If a patient completes two surveys for the same hospital visit, use the first survey returned



Decision Rules for Data Capture (cont'd)

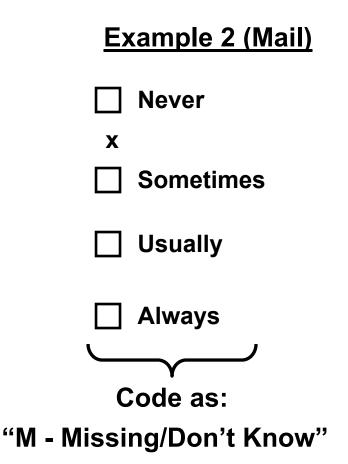
 If a mark falls between two choices and is obviously closer to one choice than another, select the choice to which the mark is closest





Decision Rules for Data Capture (cont'd)

- If a mark falls equidistant between two choices, code the value of the item as "M – Missing/Don't Know"
- Do not impute a response





Decision Rules for Data Capture (cont'd)

- When more than one response choice is marked, code the value as "M – Missing/Don't Know"
 - Do not impute a response
- **Exception**: For Race Question, enter responses for ALL of the categories that the respondent selected

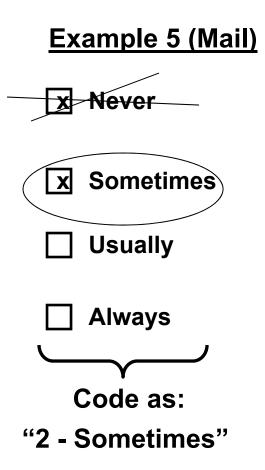


"M - Missing/Don't Know"



Decision Rules for Data Capture (cont'd)

 When more than one response choice is marked, but the respondent's intent is clear, code the intended response



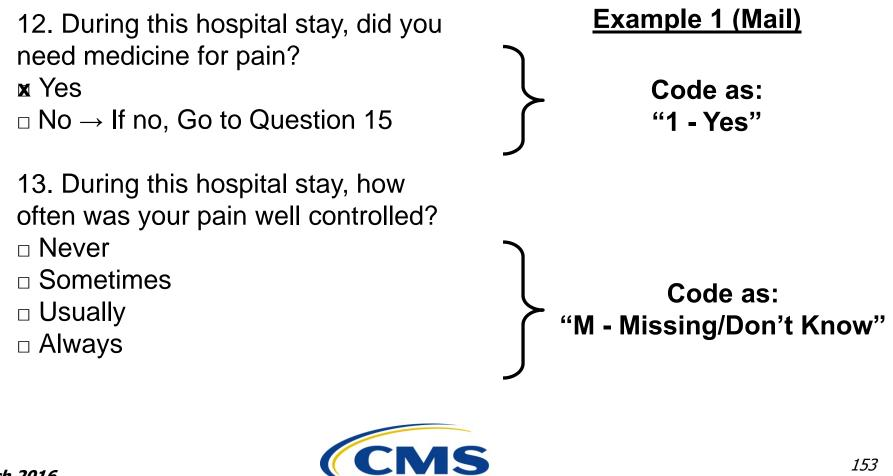


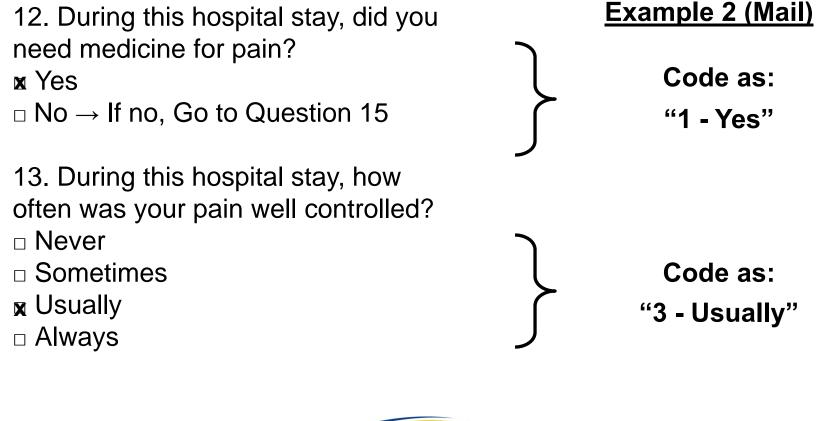
- Screener Question instructs patient to skip subsequent questions for select response choices
 – Questions 10, 12, 15, 18
- Dependent Question questions skipped based on patient's response to screener question
 - Questions 11, 13, 14, 16, 17, 19, 20



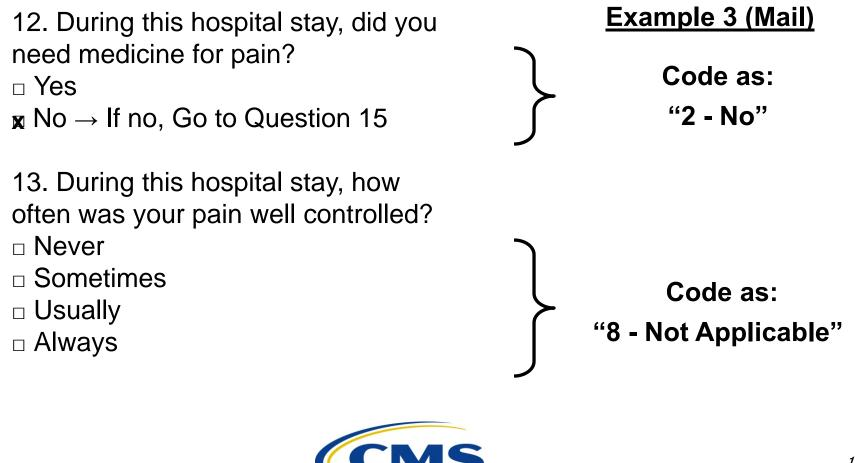
- Code appropriately skipped questions as "8 – Not Applicable"
- Code other scenarios as answered by the patient (do not "clean" skip pattern errors)
- Hospitals/Survey vendors apply this rule to data collected via mail, telephone and IVR

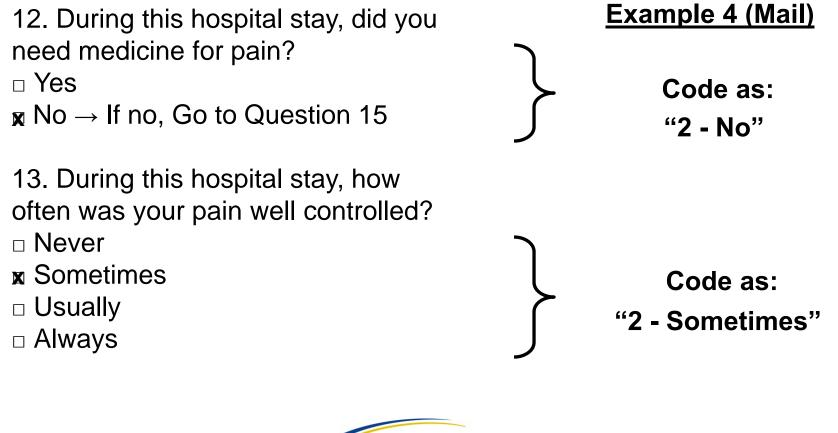






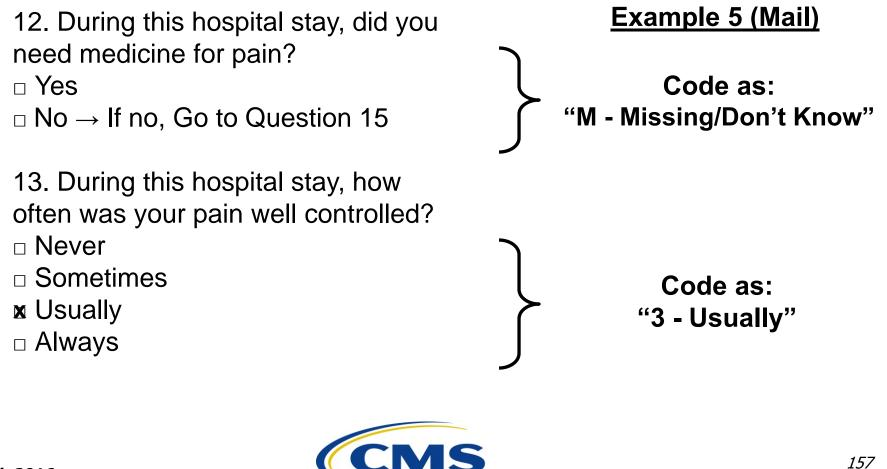








Decision Rules for Screener and Dependent Questions (cont'd)



March 2016

- For the **telephone** and **IVR survey** modes, skip patterns should be programmed into the electronic telephone interviewing/IVR system
 - If screener questions are answered either "No" or "Another Health Facility," then the appropriately skipped dependent questions should be coded as "8 – Not applicable"
 - If screener questions are not answered ("Missing/Don't Know"), then the appropriately skipped dependent questions should be coded as "M – Missing/Don't Know"



Final Survey Status/ Disposition Codes (cont'd)

- 1 <u>Completed</u> Survey
 - At least 50 percent of the 18 questions applicable to all patients are answered
 - Questions applicable to all patients are *included*
 - Questions 1 through 10, 12, 15, 18, and 21-25
 - Questions not applicable to all patients (e.g., skip pattern and "About You" questions) are <u>excluded</u>
 - Questions 11, 13, 14, 16, 17, 19, 20, and 26–32
 - See Completed Survey Calculation Example in *QAG V11.0*



Final Survey Status/ Disposition Codes (cont'd)

<u>Ineligible</u>

- 2 Deceased
 - Patient was alive at the time of discharge but deceased by time of survey administration



Final Survey Status/ Disposition Codes (cont'd)

Ineligible (cont'd)

- 3 Not in Eligible Population
 - Patient's ineligibility is determined after the sample is drawn

Eligibility Criteria

- 18 years old or older at the time of hospital admission
- Admission includes at least one overnight stay in the hospital as an inpatient
- Non-psychiatric principal diagnosis at discharge
- Alive at the time of discharge

Exclusions

- "No-Publicity" patient
- Court/Law enforcement patient (i.e., prisoners) (does not apply to patients residing in halfway houses) (admission source code of 8; discharge status codes of 21, 87)
- Has a foreign home address
- Discharged to hospice (whether at home or another facility) (discharge status codes of 50, 51)
- Eliminated from participation based on State regulations
- Patients discharged to nursing home or skilled nursing facility (discharge status codes of 3, 61, 64, 83, 92)



Final Survey Status/ Disposition Codes (cont'd)

Ineligible (cont'd)

- 4 Language barrier
 - Evidence that the patient does not read or speak the language in which the survey is being administered



Final Survey Status/ Disposition Codes (cont'd)

Ineligible (cont'd)

- 5 Mentally or physically incapacitated
 - Patient is unable to complete the survey because he/she is mentally or physically incapacitated, or visually/hearing impaired
 - Do not automatically assign this code to patients discharged to health care facilities (e.g., long-term care facilities, assisted living facilities, rehab, etc.)
 - Hospitals/Survey vendors must attempt to contact these patients



Final Survey Status/ Disposition Codes (cont'd)

Non-Response

- 6 Break-off
 - At least one HCAHPS Core question is answered, but too few questions are answered to meet the criteria for a completed survey
 - Includes patients who refuse to complete the survey, but answered at least one HCAHPS Core question
 - See Break-off Survey Calculation Example in QAG
 V11.0



Final Survey Status/ Disposition Codes (cont'd)

Non-Response (cont'd)

- 7 Refusal
 - When a patient returns a blank survey with a note stating they do not wish to participate, or when a patient verbally refuses to begin the survey
 - When it is determined a survey has been completed by a proxy respondent, which is not permitted for the HCAHPS Survey

Note: If the patient answered some HCAHPS Core questions, but refused to complete the survey, the "Final Survey Status" is coded as either "1 – Completed Survey" or "6 – Non-response: Break-off," depending on the completion criteria



Final Survey Status/ Disposition Codes (cont'd)

Non-Response (cont'd)

- 8 Non-response after maximum attempts
 - Patient has not completed the survey by the end of the survey administration time period
 - Lag time is greater than 84 days
 - If patient is selected for the sample and the discharge date is beyond the 42-day initial contact period
 - Discrepancy Report must be filed



Final Survey Status/ Disposition Codes (cont'd)

Non-Response (cont'd)

- 9 Bad address
- 10 Bad/no phone number
 - Assume the contact information is viable unless there is sufficient evidence to suggest the contrary
 - Attempts must be made to contact every sampled patient whether or not there is a complete mailing address and/or telephone number
 - Hospitals/Survey vendors have flexibility in not sending mail surveys to patients without mailing addresses (i.e., homeless) after making every reasonable attempt to obtain an address



Data Preparation

- File Specifications Version 3.8
- File Submission Options
 - XML File Upload
 - HCAHPS Online Data Entry Tool
- File Layout
- Preparing the Data File
- Data Submission Timeline



File Specifications Version 3.8

- Standardized file layouts
 - Appendix N Data File Structure Version 3.8
 - Appendix O XML File Layout Version 3.8

Note: Version 3.8 applies to 3Q 2016 discharges and forward



File Submission Options

- 1. XML File Upload
 - Commercial conversion software available
 - Separate XML file for each hospital
 - May be combined in a zip file or directory folder
 - Filenames must be 50 characters or less and contain no special characters
- 2. HCAHPS Online Data Entry Tool
 - Option for small self-administering hospitals who are not able to use the XML File Upload
 - Enter data one survey at a time



File Submission Options (cont'd)

- One month's worth of data per hospital per CCN
- Submit data via the QualityNet Secure Portal:
 - Monthly
 - OR
 - Quarterly three monthly files of survey data are compiled for each quarter



File Layout

- 1. Header Record
 - Complete once per monthly file
- 2. Patient Administrative Data Record
 - Complete for every patient in the sample
 - Number of Patient Administrative Data Records must equal the number of sampled patients ("Sample Size")
- 3. Patient Response/Survey Results Record
 - Complete for patients who responded to the survey
 - Number of Patient Response/Survey Results Records must equal the number of Final Survey Status codes of "1 – Completed Survey" and "6 – Non-response: Break-off"
 - Enter missing responses as "M Missing/Don't Know" or "8 – Not Applicable"



Header Record

Field Name	Description
Provider Name	Name of the hospital
Provider ID	CMS Certification Number (CCN), formerly known as the Medicare Provider Number
NPI	National Provider Identifier (optional)
Discharge Year	Year of discharge
Discharge Month	Month of discharge
Survey Mode	Mode of survey administration
Determination of Service Line	Methodology used by a facility to determine whether a patient falls into one of the three service line categories eligible for HCAHPS survey
Eligible Discharges	Number of eligible discharges in sample frame in the month
Sample Size	Number of sampled discharges in the month
Type of Sampling	Type of sampling utilized
DSRS Strata Name	If sampling type is DSRS, the name of strata
DSRS Eligible	If sampling type is DSRS, the number of eligible patients within the stratum
DSRS Sample Size	If sampling type is DSRS, the number of sampled patients within the stratum



- All fields in the Header Record must have a valid value
 - Exceptions:
 - NPI (optional)
 - DSRS Strata Name (required only if DSRS)
 - DSRS Eligible *(required only if DSRS)*
 - DSRS Sample Size *(required only if DSRS)*
- Survey Mode and Sampling Type must be the same for all three months within a quarter



- CMS Certification Number (CCN)
 - Valid 6-digit CCN (formerly known as Medicare Provider Number)
 - Sample per unique CCN
 - Hospitals that share a common CCN must obtain a combined total of at least 300 completes per CCN per 12-month reporting period



- Eligible Discharges
 - Number of eligible discharges in the sample frame
 - All eligible discharges are included even if the patients' information is received from the hospital with discharge dates that are beyond the 42-day initial contact period

A Discrepancy Report must be filed to account for patient information received beyond the 42-day initial contact protocol



- Eligible Discharges (cont'd)
 - In calculating the "Eligible Discharges" field, do not include patients later determined to be ineligible or excluded, regardless of whether they are selected for the survey sample



- Eligible Discharges (cont'd)
 - If a patient was selected for the survey sample and later determined to be ineligible (i.e., "Final Survey Status" code of "3 – Ineligible: Not in eligible population"), the patient must be subtracted when reporting the "Eligible Discharges" field (number of eligible discharges in sample in the month)
 - Does NOT apply to "Final Survey Status" codes of "2 Ineligible: Deceased," "4 – Ineligible: Language barrier," or "5 – Ineligible: Mental/Physical incapacity"
 - "Sample Size" can therefore be larger than the number of "Eligible Discharges"



Header Record (cont'd)

Example 1: Eligible Discharges Calculation

- 100 = Number of eligible patients in original sample frame (Eligible Discharges)
- 100 = Number of patients selected for sample (Sample size)
 - 2 = Number of patients with "Final Survey Status" code of "2 Ineligible: Deceased"
 - -5 = Number of patients with "Final Survey Status" code of "3 Ineligible: Not in eligible population"
 - 2 = Number of patients with "Final Survey Status" code of "4 Ineligible: Language Barrier"
 - 4 = Number of patients with "Final Survey Status" code of "5 Ineligible: Mental/Physical incapacity"
- 95 = Number reported in the "Eligible Discharges" field



- Eligible Discharges (cont'd)
 - If a patient was <u>not</u> selected for the survey sample, but later determined to be ineligible (i.e., received an update with an ineligible MS-DRG code for the patient), the patient must be subtracted when reporting the "Eligible Discharges"



Header Record (cont'd)

Example 2: Eligible Discharges Calculation

- 100 = Number of eligible patients in original sample frame (Eligible Discharges)
 - 50 = Number of patients selected for sample (Sample size)
 - 2 = Number of patients with "Final Survey Status" code of "2 Ineligible: Deceased"
 - -5 = Number of patients with "Final Survey Status" code of "3 Ineligible: Not in eligible population"
 - 2 = Number of patients with "Final Survey Status" code of "4 Ineligible: Language Barrier"
 - 4 = Number of patients with "Final Survey Status" code of "5 Ineligible: Mental/Physical incapacity"
- -10 = Number of patients ineligible due to an updated MS-DRG code (These patients were NOT selected for the survey sample)
- 85 = Number reported in the "Eligible Discharges" field



Header Record (cont'd)

- Sample Size
 - Number of sampled patient discharges in the month
 - Must equal the number of Patient Administrative Data Records
 - When 100% of the eligible population (census) is sampled, then "Eligible Discharges" equals the "Sample Size"



Patient Administrative Data Record

Field Name	Description
Provider ID	CMS Certification Number (CCN), formerly known as the Medicare Provider Number
Discharge Year	Year of discharge
Discharge Month	Month of discharge
Patient ID	Random, unique, de-identified, assigned patient ID by hospital/survey vendor
Point of Origin for Admission or Visit	Source of inpatient admission for the patient (same as UB-04 field location 15)
Reason Admission	Service line
Discharge Status	Patient's discharge status (same as UB-04 field location 17)
Strata Name	If sampling type is DSRS, name of the stratum the patient belongs to



Field Name	Description
Final Survey Status	Disposition of survey
Survey Completion Mode	Survey Mode used to complete a survey administered in the Mixed or IVR modes
Number Survey Attempts – Telephone	Telephone attempt for which the survey was completed or final survey status was determined
Number Survey Attempts – Mail	Mail wave for which the survey was completed or final survey status determined
Survey Language	Language in which the survey was administered, even if a patient does not complete the survey (i.e., English, Spanish, Chinese, Russian or Vietnamese)
Lag Time	Number of days between the patient's discharge date from the hospital and the date that data collection activities ended for the patient
Supplemental Question Count	Count of Maximum number of supplemental questions available to the patient regardless if the questions are asked and/or answered
Gender	Patient's gender (same as UB-04 field location 11)
Age at Admission	Patient's age at hospital admission



- All fields in the Patient Administrative Data Record must have a valid value
 - Use code "M Missing/Don't Know" for all missing fields, with the following exceptions:
 - "Point of Origin for Admission or Visit"—code as "9 – Information not available"
- Number of Patient Administrative Data Records must equal the number of sampled patients ("Sample Size")



- Patient administrative information must be submitted for <u>all patients</u> selected in the survey sample
 - If a sampled patient is later found to be ineligible or excluded, the patient administrative information still must be submitted
 - The patient should be assigned a "Final Survey Status" code of "3 – Ineligible: Not in eligible population"



- Patient Identification (ID) Number
 - Hospital/Survey vendor is responsible for assigning a <u>random, unique</u>, <u>de-identified</u> Patient ID Number for each patient in the sample
 - Used to track and report whether the patient has returned the survey, or needs a repeat mailing or phone call
 - Does <u>not</u> disclose the patient's true identity
 - Does <u>not</u> include any existing identifiers that can be linked back to the patient (i.e., SSN, DOB, medical record number, discharge date, patient initials)
 - Assign a new Patient ID each month; numbers must <u>not</u> be repeated from month to month or used in a sequential numbering order unless the patient discharge list is randomized prior to the assignment of the Patient ID
 - Can be up to 16 characters in length (alphanumeric)



- Service Line (Reason for Admission)
 - Based on one of the accepted methodologies for Determination of Service Line in the Header Record
 - Should not be coded as "M Missing"
 - Male patients should not be reported in the "Maternity Care" service line



- Final Survey Status
 - Disposition of survey
 - Patients with a "Discharge Status" of "Expired" (codes 20, 40, 41, 42)
 - Code "Final Survey Status" as "2 Ineligible: Deceased"
 - Must not have "Final Survey Status" coded as
 - "1 Completed Survey" or "6 Non-response: Break-off"



- Survey Completion Mode
 - Survey Mode used to complete a survey administered in the Mixed or IVR modes
 - 1 Mixed mode-mail
 - 2 Mixed mode-phone
 - 3 IVR mode-IVR
 - 4 IVR mode-phone
 - 8 Not applicable



- Number Survey Attempts Telephone
 - Telephone attempt upon which the final survey was completed or final survey status was determined
 - 1 First telephone attempt
 - 2 Second telephone attempt
 - 3 Third telephone attempt
 - 4 Fourth telephone attempt
 - 5 Fifth telephone attempt
 - 8 Not applicable
 - Required when:
 - "Survey Mode" is "2 Telephone Only" or "4 IVR"
 - "Survey Mode" is "3 Mixed mode" and "Survey Completion Mode" is "2 – Mixed mode-phone"



- Number Survey Attempts Mail
 - Mail wave for which survey attempt was completed or final survey status determined
 - 1 First wave mailing
 - 2 Second wave mailing
 - 8 Not applicable
 - Must differentiate between the first mail survey wave and the second mail survey wave in mailing materials
 - Unreturned surveys from the second wave mailing are coded as "2 – Second wave mailing"
 - <u>Required</u> when:
 - "Survey Mode" is "1 Mail Only"



- Survey Language
 - Identify the language in which the survey was administered, even if the patient does not complete the survey
 - "1 English" (All modes)
 - "2 Spanish" (All modes)
 - "3 Chinese" (Mail only)
 - "4 Russian" (Mail only)
 - "5 Vietnamese" (Mail only)
 - "6 Portuguese" (Mail only)
 - <u>All</u> patient records should contain the actual Survey Language in which the survey was administered or attempted to be administered



- Lag Time
 - Calculated for each patient in the sample
 - Defined as the number of days between the patient's discharge date from the hospital and the date that data collection activities ended for the patient
 - <u>All</u> patient records <u>must</u> contain the actual Lag Time
 - Do NOT use code "888 Not Applicable"



- Supplemental Question Count
 - Count of maximum number of supplemental questions available to the patient regardless whether or not the questions are asked and/or answered
 - Include skip pattern questions
 - Include open-ended questions
 - Include questions asked as sub-questions (each response item counts as one question)
 - Must be submitted for all "Final Survey Status" codes



Field Name	Description
Q1 (Nurses Courtesy and Respect)	"During this hospital stay, how often did nurses treat you with courtesy and respect?"
Q2 (Nurses Listen)	"During this hospital stay, how often did nurses listen carefully to you?"
Q3 (Nurses Explain)	"During this hospital stay, how often did nurses explain things in a way you could understand?"
Q4 (Call Button)	"During this hospital stay, after you pressed the call button, how often did you get help as soon as you wanted it?"
Q5 (Doctors Courtesy and Respect)	"During this hospital stay, how often did doctors treat you with courtesy and respect?"
Q6 (Doctors Listen)	"During this hospital stay, how often did doctors listen carefully to you?"
Q7 (Doctors Explain)	"During this hospital stay, how often did doctors explain things in a way you could understand?"



Field Name	Description
Q8 (Cleanliness)	"During this hospital stay, how often were your room and bathroom kept clean?"
Q9 (Quiet)	"During this hospital stay, how often was the area around your room quiet at night?"
Q10 (Bathroom Screener)	"During this hospital stay, did you need help from nurses or other hospital staff in getting to the bathroom or in using a bedpan?" (Screener 1)
Q11 (Bathroom Help)	"How often did you get help in getting to the bathroom or in using a bedpan as soon as you wanted?"
Q12 (Med Screener)	"During this hospital stay, did you need medicine for pain?" (Screener 2)
Q13 (Pain Control)	"During this hospital stay, how often was your pain well controlled?"
Q14 (Help Pain)	"During this hospital stay, how often did the hospital staff do everything they could to help you with your pain?"



Field Name	Description
Q15 (New Med Screener)	"During this hospital stay, were given any new medicine that you had not taken before?" (Screener 3)
Q16 (Med For)	"Before giving you any new medicine, how often did hospital staff tell you what the medicine was for?"
Q17 (Side Effects)	"Before giving you any new medicine, how often did hospital staff describe possible side effects in a way you could understand?"
Q18 (Discharge Screener)	"After you left the hospital, did you go directly to your own home, to someone else's home, or to another health facility?" (Screener 4)
Q19 (Help After Discharge)	"During this hospital stay, did doctors, nurses, or other hospital staff talk with you about whether you would have the help you needed when you left the hospital?"
Q20 (Symptoms)	"During this hospital stay, did you get information in writing about what symptoms or health problems to look out for after you left the hospital?"
Q21 (Overall Rate)	"Using any number from 0 to 10, where 0 is the worst hospital possible and 10 is the best hospital possible, what number would you use to rate this hospital?"
Q22 (Recommend)	"Would you recommend this hospital to your friends and family?"



Field Name	Description
Q23 (CT Preferences)	"During this hospital stay, staff took my preferences and those of my family or caregiver into account in deciding what my health care needs would be when I left."
Q24 (CT Understanding)	"When I left the hospital, I had a good understanding of the things I was responsible for in managing my health."
Q25 (CT Purpose Med)	"When I left the hospital, I clearly understood the purpose for taking each of my medications."
Q26 (ER admission)	"During this hospital stay, were you admitted to this hospital through the Emergency Room?"
Q27 (Overall Health)	"In general, how would you rate your overall health?"
Q28 (Mental Health)	"In general, how would you rate your overall mental or emotional health?"
Q29 (Education)	"What is the highest grade or level of school that you have completed?"
Q30 (Ethnic)	"Are you of Spanish, Hispanic, or Latino origin or descent?"



Field Name	Description
Q31 (Race, White)	"What is your race? Please choose one or more."
Q31 (Race, African American)	"What is your race? Please choose one or more."
Q31 (Race, Asian)	"What is your race? Please choose one or more."
Q31 (Race, Pacific Islander)	"What is your race? Please choose one or more."
Q31 (Race, American Indian/Alaska Native)	"What is your race? Please choose one or more."
Q32 (Language)	"What language do you mainly speak at home?"



- Required when "Final Survey Status" in the Patient Administrative Data Record is coded as
 - "1 Completed Survey" or "6 Non-response: Break-off"
 - Number of Patient Response/Survey Results Records must equal the number of Final Survey Status codes of "1 – Completed Survey" and "6 – Non-response: Break-off"
- All fields must have a valid value, including "M – Missing/Don't Know" or "8 – Not Applicable"



Preparing the Data File

- Check data file
 - Check for missing values
 - Check for out of range values
 - Check frequency distributions of values
 - Check for valid file structure
- Submit data file via the QualityNet Secure Portal
- Retain all survey-related documentation, e.g., paper surveys/scanned images, patient discharge files and de-identified electronic data files for a minimum of three years



Data Submission Timeline

Month of Patient Discharges	Data Submission Deadline	Review and Correct Period	File Specifications Version
October, November and December 2015 (4Q15)	April 6, 2016	April 7–13, 2016	Version 3.7
January, February and March 2016 (1Q16)	July 6, 2016	July 7–13, 2016	Version 3.7
April, May and June 2016 (2Q16)	October 5, 2016	October 6–12, 2016	Version 3.7
July, August and September 2016 (3Q16)	January 4, 2017	January 5 – 11, 2017	Version 3.8







HCAHPS Data Submission via the QualityNet Secure Portal





March 2016

Overview

- Section XII QAG V11.0
 - Public and Secure Page Access
 - Registration Process for QualityNet Security Administrators and Non-Administrators
 - Submission of HCAHPS Data via the QualityNet Secure Portal
 - Authorizing/Switching Survey Vendors
 - HCAHPS Warehouse Submission Reports
 - HCAHPS Warehouse Feedback Reports



QualityNet Public Access: <u>https://www.qualitynet.org</u>

Home M	alityN	t Help									
Hospitals - Inpatient	Hospitals - Outpatient	Physician Offices	Ambulatory Surgical Centers	PPS-Exempt Cancer Hospitals	ESRD Facilities	Inpatient Psychiatric Facili	ities *	Quality Improvement			
QualityNet Registration		QualityNet N	lews			<u>More News »</u>	-	in to QualityNet Ire Portal			
 Hospitals - I Hospitals - C Physician Of ASCs Cancer Hosp ESRD Faciliti Inpatient Ps 	Dutpatient A fices P vitals ies F	pril 2015 Hospital						Login • Download Symantec ID (<i>required</i> for login) • Portal Resources			
Facilities QIOs	·	Headlines Inpatient hospitals for FY 2017 validation selected Hospital Compare updated December 18 						w the Security			
Getting Starl QualityNet • System Req • Registration	uirements	Nominations so		gram validation for CY 2 Jality measures project T nent period issued		Panel	Before transmitting or receiving healthcare information or data, read the QualityNet System Security Policy,				
 Sign-In Instr Security State Password Rught 	tement	About Qualit	yNet				PDF				
 QualityNet R User Guide, 	leports E PDF q	Established by the Centers for Medicare & Medicaid Services (CMS), QualityNet provides healthcare quality improvement news, resources and data reporting tools and applications used by healthcare providers and others.					• Hos	stions & Answers spitals - Inpatient spitals - Outpatient			



QualityNet (cont'd)

Hospitals - Inpatient Hospitals - Outpatient Outpatient	Physician Offices	Ambulatory						
		Surgical Centers	PPS-Exempt Cancer Hospitals	ESRD Facilities	Inpatient Psychiatric Facili	ities	Quality Improvement	
lospital Inpatient Quality	lospital Nev	vs - Inpatient			<u>More News »</u>		tions & Answers	
	ospital Compare Preview Reports now available							
Assessment of Healthcare rt Providers and Systems 11 (HCAHPS)	I 2015 Hospital Compare preview reports are now available on the QualityNet Secure Portal for icipating hospitals. The preview reports are available December 31, 2014, through January 29, 5. Article »						Downloads CART Downloads & Info Specifications Manual 	
Claims-Based Measures	adlines							
		als for FY 2017 validatio				Train		
Electronically Specified Clinical Quality Measures (eCQMs)	Hospital Compare updated December 18 Nominations sought for CMS hospital quality measures project Technical Expert Panel Corrected Hospital Value-Based Purchasing (VBP) Program Exchange Function Slope for FY 2015						CART Training QualityNet Training	
Healthcare Associated	announced	tal Value-Based Purchas atient VIQR national sur		lange Function S	lope for FY 2015			
Hospital-Acquired Condition (HAC) Reduction Program	lospitals-In	patient — Overvi	ew					

CENTER FOR MEDICARE

QualityNet Resources

- QualityNet User's Guide
- QualityNet Help Desk
- QualityNet WebEx Recorded Sessions



QualityNet WebEx Training

Home My QualityN	let Help						
ospitals - Hospitals - Inpatient Outpatient		Ambulatory Surgical Centers	PPS-Exempt Cancer Hospitals	ESRD Facilities	Inpatient Psychiatric Faciliti	es Quality Improve	ment
Training CART Training	To learn more abou training sessions. (For all users QualityNet for N QualityNet Enha QualityNet Repa Send and Recei Transcript, f QualityNet Secu QualityNet	All presentations are in 1 lew Users, 31 min. (07/0 uncement Overview for <i>I</i> stration and Setup Over ort Access, 18 min. (02/2 ve Files, 28 min. (06/12// PDF - 63 KB Ire Portal: New User Enr Ire Portal: New User Enr	NI Users, 28 min. (02/22/0 view, 29 min. (01/22/07) 2/08) 09) ollment Training, WMV-11 c, WMV-19 min. (04/15/14 es 19/15) h. (02/22/08) spital data vendors rd Overview, WMV-40 min	<pre>rwise indicated., 08) 9 min. (07/16/14 t) n. (06/28/13) /14) ology for Econor)<u>A) Data</u>, WMV-1</pre>)) mic and Clinical	WebEx Player To view the recor trainings, downlo WebEx (.WRF) Pl QualityNet Even Center For other training resources, visit tl QualityNet Event Handbooks • Getting Started QualityNet, PDF • Guide to CMS F IQR Program, P • Public Reportin Inpatient Hospi Data, PDF • Specifications M for National Ho Inpatient Qualit Measures, PDF	ad the ayer. Int Cente Cente Mospita DF g of tal Manual

QualityNet Secure Portal

- URL: <u>http://www.qualitynet.org</u>
- The QualityNet Secure Portal is used to securely transmit patient protected health information (PHI) over the Internet
- QualityNet account becomes deactivated after 120 days of inactivity



QualityNet Secure Portal (Log in to Secure Location)







QualityNet Secure Portal Registration

- Types of Users:
 - 1. Security Administrator (Primary and Backup)
 - 2. Non-Administrator
- Hospitals and Survey Vendors **cannot** delegate administrator role outside of their organization
- Check for existing Security Administrators within the organization



Administrator Registration for all *Hospitals*

- Obtain the QualityNet Secure Portal Security Administrator Form and Instructions via the QualityNet Web site: <u>http://www.qualitynet.org</u>
- Complete the forms
 - Sign and date the registration form in the presence of a Notary Public
 - Highest-level executive at your organization sign and date the Administrator Authorization Form



Administrator Registration Survey Vendor

- Request the QualityNet Security Administrator Form and Instructions from the HCAHPS Project Team
- Complete the form
 - Sign and date your registration form in the presence of a Notary Public
 - Highest-level executive at your organization sign and date the Security Administrator Authorization Form
 - Mail the completed form to the HCAHPS Project Team



Non-Administrator Registration Hospital/Survey Vendor

- Notify the Security Administrator at your organization that you need to become a new user
- Provide information to the Security Administrator or designee who enters the registration online and prints a registration form
- Sign and date the registration form in the presence of a Notary Public
- Mail the <u>original</u> notarized registration form to the QualityNet Help Desk



Submission Option 1

- XML File Upload
 - XML File Format conversion commercial software
 - 50MB file size limit
 - Files must meet proper version specifications
 - Version 3.7 through 2Q16 discharges
 - Version 3.8 for 3Q16 discharges and forward



HCAHPS Data Upload – XML (cont'd)

B	olifications (0)		Secure File Transfer	User Profile	Log Out		
.gov Qua	lityNet						Ge
Home -	Quality Programs +	My Data -	My Measures +	My Scores -	My Repo	rts -	
Jser Role Managen Create User Approve User Edd User Reactivate User Create Group Edd Group Create Exchange Group Edd Erchange Group	up	Hospital Rep	oorting Inpatient / Outpatient opulation and Sampling	: 3	Manage Measures View/Edt Structura/We Acknowledgement (DAt	b-Based Measures/Data (A)	
Janage Security Manage Nutifactor Ci in-Person Proofing	redentials	Report Auth View/Reque	orization st/Approve Access	3	Patient Satisfaction E Online Survey Entry	bata Entry	
Iospital Reporting View / Edt Neasure (ve Program Hospital eCQM R Selection Intention / Denominator Dec				



HCAHPS Data Upload – XML (cont'd)

- Log-in to the QualityNet Secure Portal
- Verify status of files HCAHPS Warehouse Submission Reports
- Files <u>must</u> be successfully accepted to the HCAHPS Data Warehouse before the HCAHPS Data Submission Deadline



HCAHPS Data Upload – XML (cont'd)

- One XML file per Month per Provider
 - File must include all data for the month
- Valid resubmitted data will overwrite previously submitted data
- Valid data included in the latest file upload will be the *final* data in the warehouse

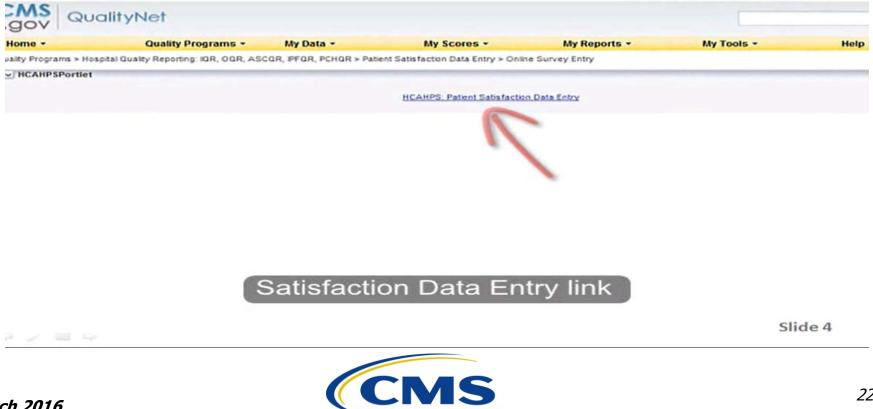


Submission Option 2

- HCAHPS Online Data Entry Tool
 - An option for small self-administering hospitals who are not able to use XML File Upload
 - Not to be used by survey vendors
 - Steps
 - Log-in to the QualityNet Secure Portal
 - Click on the Patient Satisfaction (HCAHPS) Data Entry link
 - Create a new or edit an existing survey month
 - Click on Add Patient Survey
 - Enter Administrative data and Survey data results (if available)
 - Exit the HCAHPS Online Data Entry Tool



HCAHPS Online Data Entry Tool



CENTER FOR MEDICARE

March 2016

Authorizing Survey Vendor to Submit HCAHPS Data

- All hospitals must authorize their survey vendor via the QualityNet Secure Portal
 - Authorization updates in real time
 - The QualityNet Secure Portal Authorize Vendors to Submit Data
 - Approved survey vendors are listed on <u>http://www.hcahpsonline.org</u>



Switching Survey Vendors

- Know and understand the contract dates for incoming and outgoing vendors
 - Last discharge date for eligible patients
 - Must be at the end of a quarter
 - Submission deadline for that discharge quarter
 - First discharge date for eligible patients
 - Must be at the beginning of a quarter
 - First date that vendor can submit for those patients



Vendor Authorization Switch

Day 1 – Close Out "O	Current	" HCAHPS Survey Ve	ndor				
		Discharge Date	Dat	a Transmission Date			
				(MM/DD/YYYY)			
Start Date		07/01/2007		07/01/2007			
End Date		09/30/2015		01/8/2016			
		day of the month for ible discharge data collection)		e day after HCAHPS Submission Deadline)			
	Discharge Dates CANNOT Overlap between old and new survey vendors						
				ta Transmission Dates C between old and new sur			
Day 2 – Authorize "I	New" H	CAHPS Survey Vendo Discharge Date	_	Data Transmission			
		Discharge Date		Data Transmission Date			
				(MM/DD/YYYY)			
Start Date		10/	1/2015	10/1/2015			
E I B C							
End Date		\		/			
		Strongly re	۲. Comm	ended that these fields b	e left blank		
		Strongly It		survey authorization is			

CENTERS FOR MEDICARE & MEDICAID SERVICES CENTER FOR MEDICARE

HCAHPS Warehouse Submission Reports

- 1. Hospitals Authorizing Vendor to Upload Data
- 2. HCAHPS Warehouse Data Submission Detail
- 3. HCAHPS Warehouse Submission Summary
- 4. HCAHPS Review and Correction Report
 - HCAHPS Data Upload Role **required**
 - Submission Reports available to submitter of data



QualityNet Secure Portal Landing Page CMS QualityNet Search .gov Quality Programs -My Data -My Scores -Home -My Measures -My Reports Home > Go Home Run Reports Search Reports Welcome QualityNet News 111Members named to HVBP Monitoring and QualityNet Secure Portal Evaluation Strategies Technical Expert Panel What You Need to Know for CMS Reporting of Provided by Center for Clinical HBIPS Measures 4 - 7 webinar for Inpatient Standards and Quality (CCSQ), Psychiatric Facilities set for January 10 Centers for Medicare and Medicaid Members named to Cancer Hospital Workgroup Systems, Providers, vendors supporting providers, support More News..... contractors, and other participating in CCSQ Quality Reporting Programs can access data exchange and submission tools, Announcements from QualityNet Team measures tools, scoring support tools, and reporting services in this Maintenance downtime scheduled portal Initial Patient Population and Sampling Submission deadline extended Maintenance downtime scheduled Nore Announcements. QualityNet Events Event Center provides a schedule of There are various ways to access the transformer of the straining sessions, as well as trainings of the straining sessions as well as training as the straining session and th time, duration of the event, and panelists/moderators. To view the scheckle, vist **GualtyNet Event Center** 1



QualityNet			
Quality Programs - My Data - S > Rut Reports	My Reports • My Tools •	Help -	
Run Report(s) Search Report(s)	Favorites		
rt Reports			
is reporting portlet allows you to run and access reports quality program data to which you are granted access.	I'd Like To		
quality program data to which you are granted access.	Run Report(s) Search Report(s)		
	View Favorite Reports		



*	Quality Program	ns - My Data -	My Reports -	My Tools +	Help +	
ts > Ruri Reports	CONTRACTOR AND					
rt R	un Report(s)	Search Report(s)	Favorites			
elect Program	, Category and Rep	Report Parameters	Confirmation			
		A REAL PROPERTY OF A REAL PROPER	and the second s			
ect Program	, Category and Re	port				
wailable report	s are grouped by progra	am and category combination. I 'S to view your report choices. S	I you have access to a sing	e program, your program is p	re-selected, and if the category related to the selected	program has a single value, then it too will be pre-selected. Choose a program, the
ory, and men c	ack on view NEPUM	S to view your report choices, a	select the report you wan to	Report Category. Use the arr	ow keys to select one value from	
ort Program		Report Category		the dropdown list	Active a series and a series of the series o	
1	-	10 AP 907		VIEW REPORTS		
0.220.025		HCAHPS Warehouse Feedback	Reports			
sarch Report		HCAHPS Warehouse Submissi	on Reports			
RT NAME		Hospital Reporting - Annual Pa Hospital Reporting - Data Vale	ayment Update Reports	ORT DESCRIPTION		
orts are available		Hospital Reporting - Feedback	Reports			
		Hospital Value-Based Purchasi				
		Public Reporting - Preview Rep	ports			



Select Program, Categ elect Program, Categories he available reports are gro ategory, and then cick on V	gory and Re suped by progr	eport am and category combination. If you have a	access to a single program, your program is pre-selected, and if the category related to the selected program has a single value, then it too will be pre-selected. Choo	
he available reports are gro	suped by progr	am and category combination. If you have a	scress to a sincle contram, your program is non-selected, and if the category related to the selected program has a sincle value, then it too will be ree-selected. Choo	
ategory, and then click on V	NEW REPORT		second in a surface had been to his account and a new second had been up a sufficient of the second second had been up a surface of the second second had been up a surface of the second s	ose a program, then
			port you wish to run from the table below by clicking on its name.	
Report Program		Report Category HCAHPS Warehouse Feedback Reports	VIEW REPORTS	
infur		Thorn of the choice recounter hegers		
> Search Report				
PORT NAME			REPORT DESCRIPTION	
AHPS Data Review and Corre	ction Report		The HCMHPS Data Review and Correction report displays a frequency distribution of every variable submitted as part of the Patients' Perspective on Hospital Care Survey.	
AHPS Hospital Authorizing Ve	ndor to Upload	Data	The HCAHPS Hospital Authoriting Vendor to Upload Data report displays hospitals that have authorized the vendor to upload HCAHPS	
AHPS Warehouse Data Submi	ession Detail Reg	port	data. The report includes authorized transmission information. The HCANPS Data Submission Detail report displays detailed file information of selected uploaded data.	
AHPS Warehouse Provider Su	nvey Status Sun	nmary Report	Summary of HCNHPS Warehouse provider survey submission status per Discharge Month (number of Admin and Survey data accepted).	
spital Reporting - Provider Pa	rticipation Repo	n.	The Provider Participation report displays a summary of requirements data for participation in the Hospital Quality Reporting Program.	



HCAHPS Warehouse Feedback Reports

- 1. Provider Survey Status Summary
- 2. Data Submission Detail
- 3. Hospital Inpatient Quality Reporting (IQR) Provider Participation Report
- 4. HCAHPS Review and Correction Report



Summary

- QualityNet Secure Portal registration required to participate
- Two types of QualityNet Secure Portal users
- HCAHPS-specific roles
- Two options to submit HCAHPS data
- Submitter has access to HCAHPS Warehouse Submission Reports to check status of uploaded files
- Hospital should review HCAHPS Warehouse Feedback Reports – ultimate responsibility



QualityNet Help Desk

<u>Phone</u>: <u>Fax</u>: <u>E-mail</u>: <u>Availability</u>: <u>Mailing Address</u>: 866-288-8912 888-329-7377

<u>qnetsupport@HCQIS.org</u>

8 AM – 8 PM ET, Mon – Fri

1401 50th Street, Suite 200 West Des Moines, IA 50266



Data Quality Checks



Goals

- Ensure integrity of HCAHPS data
 - Data collection
 - Minimize errors in data handling
 - Identify and explain unusual changes in data
 - Submission of complete and accurate final data files



Suggested Quality Checks

- Traceable Data Trail
- Review of Data Files
- Accuracy of Data Processing Activities



Traceable Data Trail

- **Save** both original and processed versions of HCAHPS data files
 - Allows for easier backtracking when possible errors are found
- Version control for data files, reports, and software code
- Do not delete old data files
 - Keep for a minimum of three years



Traceable Data Trail (cont'd)

• Track data file receipts with summary tables:

Received	CCN	Discharge Month	Patient Records	Comments/Action
2-12-2015	А	1	30	First receipt
2-15-2015	А	1	27	Updated file (why 3 fewer patients)? <i>Investigate</i> .
2-15-2015	В	1	110	Substantial change in # of records from previous month. <i>Investigate</i> .
2-16-2015	С	1	72	Count of patients as expected



Review of Data Files

- Unusual or unexpected changes in HCAHPS data elements
 - Verify that data is associated with the correct hospital CCN
 - Trending data for a hospital over time
 - Examine hospital-level counts (e.g., eligible counts), patient administrative records, and survey responses



Review of Data Files (cont'd)

• Sampling protocol example:

	Oct 2014	Nov 2014	Dec 2014	Jan 2015	Feb 2015	Mar 2015
All Patients	418	438	456	441	428	150
Ineligible Patients	40	51	61	50	44	5
Exclusions	34	25	27	31	38	3
De-Duplicated Patients	4	2	3	5	6	0
HCAHPS Sample Frame	340	360	365	355	340	142
Sampled Patients	255	270	274	266	255	107

– Look for inconsistent patient counts and investigate substantial variation



Review of Data Files (cont'd)

• Patient administrative data example:

	Oct 2014	Nov 2014	Dec 2014	Jan 2015	Feb 2015	Mar 2015
Sample Size	247	284	265	254	291	257
Maternity	8%	11%	9%	12%	31%	30%
Medical	74%	71%	72%	70%	53%	43%
Surgical	18%.	19%	17%	18%	15%	4%
Missing	1%	<1%	2%	<1%	1%	23%

- Notice a large increase in Maternity % for Feb 2015 and Mar 2015
- Why was Service Line coded as Missing for 23% of sampled patients in Mar 2015?



Review of Data Files (cont'd)

 Survey example: Question 1 – Nurse Courtesy and Respect

	Oct 2014	Nov 2014	Dec 2014	Jan 2015	Feb 2015	Mar 2015
Completed Surveys	140	134	157	127	132	139
Q1 = "Never"	2%	1%	2%	1%	2%	1%
Q1 = "Sometimes"	3%	4%	3%	2%	4%	2%
Q1 = "Usually"	13%	12%	14%	11%	13%	9%
Q1 = "Always"	81%	82%	80%	82%	81%	70%
Q1 Missing	0%	1%	0%	1%	0%	18%

- Note that Missing rate is high for Mar 2015



Accuracy of Data Processing Activities

- Ensure data processing was conducted in accordance with required HCAHPS protocols
 - Basic quality checks related to sampling
 - Evaluate frequency of break-off surveys and/or unanswered questions
 - Verification that errors did not occur during data submission process
 - HCAHPS Warehouse
 - Feedback Reports
 - Submission Reports
 - Review and Correction Report



Accuracy of Data Processing Activities (cont'd)

- Sampling quality checks
 - Verify that each eligible discharge has a chance of being sampled
 - For SRS and PSRS, each eligible discharge should have the same probability of being sampled
 - For DSRS, eligible discharges may have unequal probabilities of being sampled
 - Verify that each stratum contains at least 10 sampled patients per month



Accuracy of Data Processing Activities (cont'd)

• Monitor Response Rates every month

Response Rate = Completed Surveys/(Sample Size – Ineligible Patients*) *Determined Ineligible after sampling

	Oct 2014	Nov 2014	Dec 2014	Jan 2015	Feb 2015	Mar 2015
Sample Size	247	284	265	254	291	68
Ineligible Patients (post-sampling)	0	2	1	3	2	0
Completed Surveys	75	78	71	73	85	68
Response Rate	30%	28%	27%	29%	29%	100%

Notice changes in Sample Size and Response Rate



Accuracy of Data Processing Activities (cont'd)

- HCAHPS Warehouse Submission Reports
 - Summary and detail information about each data file submitted to the HCAHPS Warehouse
- HCAHPS Warehouse Feedback Reports
 - For hospitals to check the status of data being submitted on their behalf



Accuracy of Data Processing Activities (cont'd)

- HCAHPS Review and Correction Report
 - To check the status of submitted data
 - Reports show frequencies for all HCAHPS data elements
 - Available within 48 hours after data submission via QualityNet
 - Available after *every* data upload
- HCAHPS Review and Correct Period
 - Review and Correct is the seven days after the warehouse closes for a given quarter
 - May re-submit data **previously submitted** based on issues discovered during the Review and Correct Period



Accuracy of Data Processing Activities (cont'd)

• HCAHPS Review and Correction Report

HCAHPS Data Review and Correction Report Submitter: 888888 Provider: 999999 Discharge Quarter: mm/dd/yyyy – mm/dd/yyyy

Survey Record Data

Q1 <nurse-courtesy-respect></nurse-courtesy-respect>	Valid Value	Frequency	%
Never	1	3	2.27%
Sometimes	2	5	3.79%
Usually	3	17	12.88%
Always	4	107	81.06%
Missing/Don't Know	M	0	0.00%
Total		132	100.00%



Summary of Data Quality Checks

- Traceable Data Trail
 - Detailed data file receipts
 - Data file storage and retention
- Review of Data Files
 - Unusual/Unexpected changes in HCAHPS data elements (use of trending)
- Accuracy of Data Processing Activities
 - Sampling protocols
 - HCAHPS Warehouse reports







Data Adjustment and Public Reporting



March 2016

Overview

- CMS Hospital Compare Web site and Measures Reported
- Data Adjustment
 - Adjust for Patient-Mix
 - Adjust for Mode of Survey Administration
- Reporting HCAHPS Results
- Hospitals with 5 or Fewer HCAHPS Eligible Patients
- Footnotes
- Forms for Public Reporting
- Hospital Preview Reports
- Suppression of Results



Measures Reported

- Results updated on a quarterly basis
- Composite measures
 - Communication with nurses (Q1, Q2, Q3)
 - Communication with doctors (Q5, Q6, Q7)
 - Responsiveness of hospital staff (Q4, Q11)
 - Pain management (Q13, Q14)
 - Communication about medicines (Q16, Q17)
 - Discharge information (Q19, Q20)
 - Care transition (Q23, Q24, Q25)
- Individual items
 - Cleanliness of hospital environment (Q8)
 - Quietness of hospital environment (Q9)
- Global items
 - Overall rating of hospital (Q21)
 - Willingness to recommend hospital (Q22)



Data Adjustment

- Purpose
 - Differences in hospital ratings should reflect differences in quality only
 - To permit valid comparison of all hospitals regardless of the mode
- Will adjust the results to "level the playing field"
 - That is, adjust for factors not directly related to hospital performance
- Adjusted as needed for data comparability:
 - Patient-mix
 - Mode of administration
- Mode Experiments
 - Conducted a Mode Experiment in Spring 2006 to test mode effects
 - Summary document of Mode Experiment results is available on HCAHPS Web site (<u>http://www.hcahpsonline.org</u>)
 - Conducted a Mode Experiment in late 2008 to test possibility of Internet mode of survey administration
 - Conducted a Mode Experiment in 2012 to test new Care Transition survey items



Adjust for Patient-Mix

- Purpose
 - Certain patient characteristics impact how someone might respond to the survey
- Patient-Mix Adjuster Variables
 - Type of **Service** (medical, surgical and maternity care)
 - Age
 - Education
 - Self-reported general health status
 - Language English, Spanish, Chinese, RVPO (Russian, Vietnamese, Portuguese, Other)
 - Response Percentile (All completed surveys for a given month and hospital are ranked by Lag Time)
- Adjustments updated quarterly and published on <u>http://www.hcahpsonline.org</u>



Adjust for Survey Mode

- Purpose
 - Patient responses are affected by mode of survey administration
 - Choice of mode affects cross-hospital comparisons
- Survey modes
 - Mail Only
 - Telephone Only
 - Mixed Mode (mail with telephone follow-up)
 - Active Interactive Voice Response (IVR)



Application of Data Adjustments

- Only adjusted results are publicly reported
 - Adjusted results are the official results
 - Adjusted results may differ from the unadjusted results



Reporting HCAHPS Results

- Official HCAHPS Scores are publicly reported on Hospital Compare <u>https://www.medicare.gov/hospitalcompare</u>
 - Also available in the DDB located on https://Data.Medicare.gov
- Results are reported for the seven composites, two individual items and two global items
- Number of completed surveys and response rate also reported
- HCAHPS scores are reported
 - Top-box, middle-box, bottom-box
 - HCAHPS Star Ratings
 - 11 HCAHPS measures
 - HCAHPS summary Star Rating
 - Linear mean scores



Reporting HCAHPS Results (cont'd)

- Results are also available in the DDB located on <u>https://Data.Medicare.gov</u>
- Results aggregated into rolling four quarters (12 months) by hospital
- Hospital's results are displayed with national and state averages
- Results are updated quarterly



Public Reporting Periods

- Reporting is based on 12 months of discharges
- Public Reporting occurs in April, July, October, and December

HCAHPS PUBLIC REPORTING: April 2016

- QUARTERS INCLUDED:
- PREVIEW PERIOD:
- PUBLIC REPORTING:

3Q14, 4Q14, 1Q15, 2Q15 January 2016

, April 2016



Hospital Compare

Home Compar	e About the data	Resources	Help
e			₽ Si
nd a hospital			
·			
A field with an asterisk (*) is required. * Location			6 10
Example: 45802 or Lima, OH or Ohio		-	12 1
ZIP code or City, State or State		3 1	
			1
Hospital name (optional)	and the second se		
	Straw .	H. Martan	
Full or Partial Hospital Name			10
Full or Partial Hospital Name	Sourch State		19
Full or Partial Hospital Name	Search		17
Full or Partial Hospital Name	Search		10
Full or Partial Hospital Name	Search Additional information	Tools and Tip	25
otlight			DS Medicare covers inpatient
	Additional information + Hospital Compare data last updated: December 10, 2015. Go	 Learn how 	
otlight New Healthcare-associated infections data have been expanded to include adult and pediatric medical,	Additional information + Hospital Compare data last updated: December 10, 2015. Go updates.	Learn how and outpat Use The G	/ Medicare covers inpatient tient hospital services. Guide to Choosing a
otlight New Healthcare-associated infections data have been expanded to include adult and pediatric medical, surgical, as well as combined medical	Additional information + Hospital Compare data last updated: December 10, 2015. Go	Learn how and outpat Use The C Hospital w	/ Medicare covers inpatient tient hospital services. Suide to Choosing a /hen comparing hospitals.
otlight New Healthcare-associated infections data have been expanded to include adult and pediatric medical,	Additional information Hospital Compare data last updated: December 10, 2015. Go updates. Download the Hospital Compare	Learn how and outpat Use The C Hospital w Get tips fo	y Medicare covers inpatient tient hospital services. Suide to Choosing a yhen comparing hospitals. Ir printing hospital

CENTERS FOR MEDICARE & MEDICAID SERVICES CENTER FOR MEDICARE

March 2016

Hospital Compare Profile

Back to Results					
General Survey of patients' effective care	Complications	Readmissions & deaths	Use of medical imaging	Payment & value of care	
	Surve	ey of patients' e	xperiences		
HOSPITAL NAME Hospital Information Distance : 1.2 miles Add to my Favorites Map and directions Hospital type: Provides emergency services:	and S expen to con	HCAHPS (Hospital Consumer Assessment of Healthcare Providers and Systems) is a national survey that asks patients about their experiences during a recent hospital stay. Use the results shown here to compare hospitals based on 11 important hospital quality topics. • Find out why these measures and the star ratings are important. • Learn more about the data and star ratings. • Get the current data collection period. • Get tips for printing star images (Internet Explorer 8,9).			
	HOSPITAL N		ATE ERAGE	NATIONAL AVERAGE	
Patient survey summary star rating. More stars are better. Learn more	****				
Patients who reported that their nurses "Always" communicated well	84%	79%		79%	
Patients who reported that their doctors "Always" communicated well	82%	81%		82%	

Hospital profile



March 2016

Hospitals with 5 or Fewer HCAHPS Eligible Patients in a Given Month

- Hospitals are not required to collect and submit HCAHPS data for that month
 - A header record must be submitted to the QualityNet Secure Portal through the HCAHPS Online Data Entry Tool or XML file submission
- These hospitals can voluntarily collect and submit data for these months



Public Reporting Footnotes

- Footnote 1
 - The number of cases/patients is too few to report
- Footnote 3
 - Results are based on a shorter time period than required
- Footnote 5
 - Results are not available for this reporting period



Public Reporting Footnotes (cont'd)

- Footnote 6
 - Fewer than 100 patients completed the HCAHPS Survey.
 Use these scores with caution, as the number of surveys may be too low to reliably assess hospital performance.
- Footnote 10
 - Very few patients were eligible for the HCAHPS Survey. The scores shown reflect fewer than 50 completed surveys. Use these scores with caution, as the number of surveys may be too low to reliably assess hospital performance.



Public Reporting Footnotes (cont'd)

- Footnote 11
 - There were discrepancies in the data collection process
 - Footnote 11 is applied when there have been deviations from HCAHPS data collection protocols. CMS is working with survey vendors and/or hospitals to correct any discrepancies.
- Footnote 15
 - The number of cases/patients is too few to report a star rating



Forms for Public Reporting

- Hospitals must submit the appropriate pledge form to have their data displayed on Hospital Compare <u>https://www.Medicare.gov/HospitalCompare</u>
- Forms are accessible on the QualityNet Secure Portal <u>https://www.qualitynet.org</u>



Suppression of Results: IPPS Hospitals

- IPPS hospitals **cannot** suppress their results from Hospital Compare
 - Must withdraw from Hospital Inpatient Quality Reporting (IQR) program to suppress



Suppression of Results: CAHs

- CAHs **may** suppress their results
 - Must suppress complete set of HCAHPS results
 - Will receive Footnote 5
- To suppress, the CAH must complete the Hospital Compare Request for Withholding Data from Public Reporting Form (found on the QualityNet Secure Portal <u>https://www.qualitynet.org</u>) and submit it directly to the Hospital Inpatient Value Support Contractor via secure fax: 877-789-4443



Exceptions Requests and Discrepancy Reports



Purpose

- Exceptions Request
 - Request alternative methodologies
 - Approval, if granted, will be for 2 years
- Discrepancy Report
 - Notification of variation from HCAHPS protocols during survey administration



Exceptions Request

- Common exceptions requests
 - Disproportionate Stratified Random Sampling (DSRS)
 - HCAHPS Service Line determination
 - Notification of participation in another CMS/CMSsponsored inpatient initiative
- Exceptions request proposal must include how the proposed exception will maintain the integrity of data collection
- Exceptions not allowed for alternative modes of survey administration



Exceptions Request (cont'd)

- Request for exceptions
 - Submit Exceptions Request Form(s) online
 - Submit Exceptions Request Form through
 <u>http://www.hcahpsonline.org</u>
 - Exceptions Request must be submitted and approved prior to implementing
 - Exceptions must be submitted by survey vendors on behalf of their contracted hospitals



HCAHPS

EXCEPTIONS REQUEST FORM

To complete and submit the Exceptions Request Form online, visit the HCAHPS Web site at <u>www.hcahpsonline.org</u>. Section I is to be completed by the organization submitting this form. The hospital(s) for which this Exceptions Request relates to must be listed in Section II along with each hospital's CMS Certification Number (CCN). All required fields are indicated with an asterisk (*).

I. General Information			
1. Organization			
1a. Organization Name: *		1b. Medical Provider Number (C	CN): *
1c. Mailing Address 1: *		1d. Mailing Address 2:	
1e. City: *		1f. State: *	1g. Zip Code: *
1h. Telephone: * (xxx-xxx-xxx	(X)	EXT:	1i. Website:
		L	
2. Contact Person			
2a. First Name: *		2a. Middle Initial:	2a. Last Name: *
2b. Title: *		2c. Degree (e.g., RN, MD):	
2d. Mailing Address 1: *		2e. Mailing Address 2:	
2f. City: *		2g. State: *	2h. Zip Code: *
2i. Telephone: *	EXT:	Fax Number:	2j. Email Address: *



 Survey Vendor Organization This section is to be completed for hospitals using survey vendor to conduct the survey.

3a. Organization Name:

3d. Contact Person:

First Name:		Middle Initial:	Last Name:
3c. Title:		3d. Degree (e.g., RN, MD)	1
3e. Mailing Address 1:		3f. Mailing Address 2:]
3g. City:		3h. State	3i. Zip Code:
3j. Telephone:	EXT.	Fax:	3k. E-mail Address

II. Exception Request

- Please complete items 1, 2 and 3 below for each requested exception.
- 1. Exception Request For (Check one in each box):

New Exception
 Appeal of Exception Denial

Disproportionate Stratified Random Sampling Determination of Service Line Participating in Another CMS or CMS-sponsored Inpatient Initiative Other Exception (specify)	



2. List of Hospitals applicable to this exception request

This section is to be completed by survey vendors or hospitals administering the survey for multiple sites.

Do you currently have hospitals applicable to this exception request? • Yes • No

Note: the fields to add detailed information for each hospital will appear after completing section 3 "Description of Exception Request" below and clicking the "Submit Form" button.

Hospital Name: *	CCN: *

3. Description of Exception Request

3a. Purpose of Proposed Exception Requested (e.g., sampling, other): *

3b. Rationale for Proposed Exception Requested: *

3c. Explanation of Implementation of Proposed Exception Requested: *

3d. Evidence that Exception Will Not Affect Results: *

Submit Form

The Exceptions Request Form must be completed and submitted online at www.hcahpsonline.org.



Exceptions Request (cont'd)

- Request to use Disproportionate Stratified Random Sampling (DSRS)
 - The following information must be submitted for each hospital
 - Name of each stratum to be used in the DSRS sample
 - Estimated number of eligible patients for each stratum in a given month
 - Estimated number of sampled patients for each stratum
 - A plan for sampling a minimum of 10 eligible discharges in each stratum



Exceptions Request (cont'd)

- Appeals process for unapproved exception
 - Written notification with explanation provided by HCAHPS Project Team
 - Hospital/Survey vendor has five business days to appeal an unapproved exception
 - Use Exceptions Request Form



Discrepancy Report

- Notification of deviations from HCAHPS data collection protocols
 - Examples: missing eligible discharges from a particular date or computer programming issues that caused an otherwise eligible discharge to be excluded from the sample frame
- Discrepancy Reports must be submitted by survey vendors on behalf of their contracted hospitals



Discrepancy Report (cont'd)

- Complete and submit report immediately upon discovery of issue
 - Provide sufficient detail
 - Hospital CCN
 - How issue was discovered
 - Average monthly eligible count
 - Number of eligible discharges affected
 - Average monthly sample size
 - Number of sampled patients affected
 - Corrective action plan
 - Other details and information, including time period affected
 - Initial and follow up DR numbers



HCAHPS

DISCREPANCY REPORT FORM

Section 1 is to be completed by the organization submitting this form. The requested information regarding the affected hospitals must be provided in Section 4 in order to complete the HCAHPS Discrepancy Report. THIS FORM MUST BE SUBMITTED ONLINE (<u>www.hcahpsonline.org</u>). All required fields are indicated with an asterisk (*). Enter "To be updated" in "*" required fields, only if an updated Discrepancy Report submission will be necessary.

Indicate whether this report is an Initial Discrepancy Report or an Updated Discrepancy Report.

	Initial Discrepancy Report (Must be submitted within 24 hours after the discrepancy has been discovered.)
	Updated Discrepancy Report (If needed, must be submitted within two weeks of initial Discrepancy Report.) Date of initial Discrepancy Report submission: Report ID:
I. Ge	neral Information
Jnique	ID Submission Date 1a. Name of organization submitting Discrepancy Report*
Ib. Typ	De of Organization: * Check one: Survey Vendor Multi-Site Self-Administering Hospital Hospital Contracted with a Survey Vendor: Name of Survey Vendor
	Other: Specify Other

2. Contact Person for this Discrepancy Report (Confirm email will be sent to the Contact Person.)						
2a. First Name: *	2b. Last Name:					
2c. Mailing Address 1: *	2d. Mailing Address 2:					
2e. City: *	2f. State: *	2g. Zip Code: *				
2h. Telephone: * (xxx-xxx-xxxx)	EXT:	2i. Fax Number:				
2j. Email Address: *						



3. Information About the Discrepancy

3a. Description of the discrepancy: *

3b. Description of how the discrepancy was identified: *

3c. Description of the corrective action to fix the discrepancy, including estimated time for implementation: *

3d. Additional information that would be helpful that has not been included above: *



4. List of Hospitals Applicable to this Discrepancy

4a. Total number of affected hospitals: *

4b. Add the information for the affected hospitals by populating the following 10 fields. A hospital may be added more than once if there are multiple time frames for the hospital. It is important that the affects of the Discrepancy Report are quantified; however "unknown" will be accepted as a valid response.

Name of Hospital	CCN	Hospital Contact Person	Email Address	Eligible Discharges Affected	Avg. Eligible Discharges/ Month	Sampled Patients Affected	Surveys	Time Frame Begin Date xx/xx/xx	Time Frame End Date xx/xx/xx

This form must be submitted online via the HCAHPS Web site (www.hcahpsonline.org).



Discrepancy Report (cont'd)

- Review Process
 - Assessment of actual or potential impact on publicly reported results, therefore there may be a delay before results of review are communicated
 - Reviews may result in assignment of footnotes to publicly reported results
 - Additional information may be requested
 - Notification of review outcome



Oversight Activities



Overview

- Purpose of Oversight
- Description of Oversight activities
- Quality Assurance Plan (QAP) requirements
- On-Site visits and Conference calls
- Oversight and Compliance



Purpose of Oversight

- To ensure **compliance** with HCAHPS protocols
- To ensure that all data collected and submitted are complete, valid and timely
- To ensure standardization and transparency of publicly reported results
- Increasing scrutiny with Hospital VBP



Description of Oversight Activities

The HCAHPS Project Team (HPT):

- Reviews Quality Assurance Plans
- Reviews survey materials
- Analyzes submitted data
- Conducts on-site visits & conference calls



Quality Assurance Plan

- Documents understanding, application and compliance with HCAHPS protocols
- Serves as an organization-specific guide for administering and training project staff to conduct the HCAHPS Survey

– Describes role of subcontractors, if any

- Must reflect *actual* survey processes and practices
- Provides a guide for the HPT on-site visit or call
- Ensures high quality data collection and continuity in survey processes



Quality Assurance Plan (cont'd)

- New QAP submitted *after participation approval* by CMS as self-administering hospital, hospital administering multiple sites, or survey vendor
- QAP must be **updated annually** *and* when changes in key events or key project staff occur
- HCAHPS Project Team "accepts" the QAP
 - Acceptance does not imply approval of data collection processes



On-Site Visits/Conference Calls

- Purpose: To ensure compliance with HCAHPS Survey protocols
 - Visits and calls are scheduled by the HPT
- Site visits must be conducted at formal business locations

FY 2014 IPPS Final Rule codified that:

"Approved HCAHPS survey vendors and self-administering hospitals must fully comply with all HCAHPS oversight activities, including allowing CMS and its HCAHPS Project Team to perform site visits at the hospitals' and survey vendors' company locations."



On-Site Visits/Conference Calls (cont'd)

- HPT reviews survey systems, resources and facilities
- Discussions with project staff, *including subcontractors*
 - HCAHPS Project Manager/Director must be physically present during the site visit
- All materials related to survey administration are subject to review
 - Including survey forms, letters, envelopes, scripts, screen shots, monitoring procedures and practices, etc.
- HPT also reviews reports that survey vendors produce for client hospitals



On-Site Visits/Conference Calls (cont'd)

- Feedback Report will include the HPT's observations on topics including:
 - Survey administration
 - Data preparation, specifications, coding & submission
 - Data quality checks
 - Staff training
 - Action items for follow-up
- Documentation of any corrections is required
- Follow-up review may occur



Analysis of Submitted Data

- Each quarter, the HCAHPS Project Team carefully examines all data submitted to HCAHPS warehouse
 - Outliers, anomalies, trends, unusual patterns, etc.
- High rates of missingness
- Unusually high/low response rates
- High rates of "break-offs"
- Contact hospitals/survey vendors regarding submitted data and HCAHPS scores, as necessary



HCAHPS Oversight

- If a hospital *(or its survey vendor)* fails to adhere to HCAHPS protocols, it must develop and implement corrective actions
 - Footnotes may be added to publicly reported HCAHPS scores, as appropriate
- If problems persist, **the hospital** may not qualify as meeting the APU requirements for HCAHPS
 - The hospital's APU may be jeopardized
 - Possible consequences for Hospital VBP
- Survey vendors that are non-compliant with HCAHPS protocols may lose their approval status



HCAHPS Oversight (cont'd)

- HCAHPS and Hospital VBP Program
 - With pay-for-performance (Hospital VBP), increased scrutiny and greater emphasis on compliance for
 - All participating hospitals
 - Multi-site hospitals
 - Survey vendors



HCAHPS Oversight (cont'd)

A participating hospital should:

- Work closely with its survey vendor (if using one)
- Monitor HCAHPS Warehouse Feedback Reports

 Including Review & Correct Period
- Read the HCAHPS QAG
- Visit the HCAHPS Web site for news, updates and announcements
- Comply with all HCAHPS oversight activities







Next Steps

- Hospitals/Survey vendors:
 - Submit Program Participation Form
 - March 3–24, 2016
 - If approved:
 - Submit QAP and survey materials
 - Submit QNet Registration Form
 - Begin data collection
 - Monitor Submission/Feedback Reports
 - Participate in future HCAHPS Update Training
 - Monitor our Web site http://www.hcahpsonline.org
 - Contact us



More information and Resources

• Registration, applications, background information, reports, and HCAHPS *Executive Insight* can be found on the official HCAHPS Survey Web site:

http://www.hcahpsonline.org

• Submitting HCAHPS data:

https://www.qualitynet.org

- Publicly reported HCAHPS results: <u>https://www.medicare.gov/hospitalcompare</u>
- HCAHPS results DDB:

https://Data.Medicare.gov



Contact Us

HCAHPS Information and Technical Support

- Web site: http://www.hcahpsonline.org
- Email: <u>hcahps@HCQIS.org</u>
- Telephone: 1-888-884-4007



Complete Evaluation Form

